

# AdSWiM

# COMMUNICATION STRATEGY AND PLAN

Deliverable 2.1 27.11.2019 final

**European Regional Development Fund** 

www.italy-croatia.eu/adswim



# CONTENTS

- 1. About the Communication Plan
- 2. Project in short
- 3. Introduction to the project theme and objectives from communication point of view
- 4. Communications Main Goal and Objectives
- 5. Project Visual Identity
- 6. Communication tools and methods
  - 6.1. CREATION AND MANAGEMENT OF DIGITAL TOOLS
  - 6.2. COMMUNICATION AND MEDIA KIT PRODUCTION
  - 6.3. EVENTS AND VISITOR PROGRAM
  - 6.4. AGENDA AND IMPORTANT DATES
  - 6.5. MEDIA EXPOSURE
- 7. Communication Flowchart
- 8. Evaluation Measures
- 9. Communication Budget
- 10. Timeline of the Activities



# 1. About the Communication Plan

#### Welcome.

This document represents the first draft of the **Communication Plan of AdSWiM** project. The purpose of this study was to develop, implement, and evaluate a comprehensive team communication strategy, resulting in a toolkit generalizable for the project that will help us to coordinate our communication efforts, coordinate them more effectively and achieve our project's goals.

We will start from analyzing **our objectives and target groups**, **examining partners' roles and geographic areas and their already produced communication materials and resources**. We will try to point out of their strengths in terms of targets and project deliverables. The aim of this analysis will be to produce a **definite general communication scheme: objective – target – tools – channel – measure indicator of efficiency.** Once prepared a general plan, we will identify and define individual partners' plans. All actions will be put in a timing line in order to follow better our work during the ongoing of the project. Each action and group of actions will be always measured, in order to have under control the success of our actions.

With this manual, we will try to indicate how to use our tools and deliverables to reach our target audiences, communicate with them and increase their knowledge about the project objectives, stimulate the change in their attitudes, and influence the way they think. Globally, it will inspire us to promote awareness of wastewater treatment management issues. In particular, we hope that our actions will inspire our target groups for more flexible use of treated waters as a controlled source of nutrients for the water ecosystems.

This Plan will deal with **internal and external project communication.** Each project partner will appoint internal Communication Manager who will use this Communication Plan as a reference for all communication actions. The plan will be a part of ongoing project management activities and will be monitored regularly. Finally, we must be aware that the primary goal of the Communication plan is to make communication activities essential part of the project, and not to consider them as a secondary task. A successful communication contributes to the general success of the project as much as every other activity within the project lifecycle.



# 2. Project in short

Let's start with some basic information that we extracted from the Application Form and that we will use for our dissemination purposes:

# Primary programme and project goal

**3.3** Improve the environmental quality conditions of the sea and coastal area by use of sustainable and innovative technologies and approaches

#### Specific objectives

- To improve the environmental quality condition of the Adriatic Sea by managed use of treated urban wastewater (UWW).
- To protect the bodies of the water by biological parameters, analytical devices and innovative treatments.
- To settle and share models of depuration plant management, present regulations efficiency assessment.

#### **Project's Aim**

AdSWiM connects 12 units located in Italy and Croatia with the aim **to maintain and improve the quality of marine water** (Water Framework Directive 2000/60/EC).

#### Partnership

The partnership is composed by 6 research institutions (<u>Uniud</u>, <u>OGS</u>, <u>Polytech</u>. <u>Marche</u>, <u>IC-CNR</u>, <u>Metris</u>, <u>FGAG</u>), 2 municipalities (<u>Udine</u> and <u>Pescara</u>), 3 companies of wastewater collection, treatment and supply (<u>CAFC</u>, <u>VIK</u>, <u>Izvor Ploče</u>) and 1 unit for regulation of the activities of providing health care, education (<u>IPHZ</u>).



#### Problem

The quality level of the Adriatic Sea is proved to be very heterogeneous ("Strategic Environmental reports" 12/15/2015, DC (2015) 9285, Managing Authority Regione Veneto). It is reported that in some areas a non-equilibrium is measured among nutrients (phosphorous compared to the availability of nitrogen); furthermore, the remineralization of organic matter, which could fill up any nutrient deficiency, is highly dependent on the vitality and on the composition of the microbial community. Therefore, risk can occur that a condition "the abundance of species and the protection of their full reproductive capacity (Marine Strategy/2008/56/EC) "is not guaranteed overtime". A changed distribution of species in the marine biological communities reverberates on the loss of integrity of the ecosystems and on a risk towards environment vitality and resilience to the diffusion of undesired species.

#### Solution

The AdSWiM project deals with the urban wastewater (UWW) and depuration plants (DP) and it aims of assessing whether the treated UWW from DP, in EU limits of composition, can be used as controlled point of nutrients supply. In particular regards to the presence of phosphorus, with eliminated risks for both, the hygienic quality of the bathing water (BW) and (secondly), the ecosystem stability.

#### **Actions and Results**

We can obtain this goal through several well-defined activities either at DP level or in marine environment. The project actions includes five working packages (WP) of which three deal with the scientific and test actions.

The initial survey of the health state of the Adriatic Sea is organized to transfer and balance the knowledge cross-border among partners (WP3). Data are analyzed with respect to the actual distribution of nutrients, bacteria and pollutants are analyzed with traditional analytical approaches (WP4) and with the support of mapping and modelling strategies/tools (WP3).

The project investigates new treatments, new analytical devices and new chemical and microbiological parameters to maintain and improve the environmental quality conditions of sea and costal area and of the BW quality (WP4) through the control of the



**WW**. The robustness of the new tools/descriptors implemented is assessed thanks to DP, partners, and to a sludge treatment plant. This allows, also through a pilot plant, **mitigation action and feasibility studies**, **the economical evaluation of the actions** implemented on the entire depuration chain (water line, sludge line, recipient water body).

#### Impact

Innovative solutions in analytical, microbiological controls and treatment of WW units represent a process innovation of WWT. The **impact and transferability of project results**, also to the stakeholders outside the Programme area, are obtained through the preparation of cross-border agreed guidelines to manage WW and DP. The project aims to draw up a legislative proposal for an appropriate review of the effects on the environment of the legislation itself, in relation to the territorial specificities, to preserve the habitat/status ecological status and to contribute to maintain high the quality level of bathing water (WP5).

#### **PROJECT Focus Target Groups**

- General public;
- Regional and local development agencies;
- SMEs and business supporting organizations;
- Education and training organizations as well as universities and research institutes;
- Local, regional and national public authorities.



# 3. Introduction to the project theme and objectives from communication point of view

We must be aware that **our communication will change according to the means of the communication - tools and channels – and according to the target** that we are going to approach. In the next chapters, we will see how to deal with general key messages, tones and instruments that we will have at our disposal.

Generally, with the media we must always have in mind that we need to be able to explain our project in few sentences and in a way that it can be understand by everybody immediately. So be simple and quick, for example:

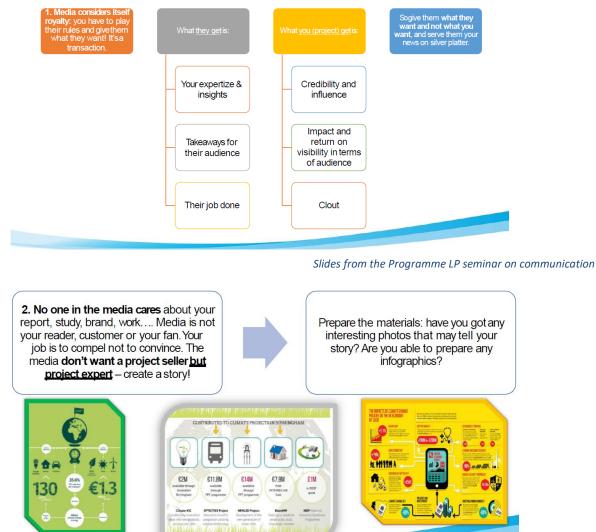
The principal challenge of AdSWiM is against marine water pollution. We will improve the quality of Adriatic Sea and coastal waters with innovative technologies in quality monitoring, treatment and management of urban wastewater in order to check constantly the level of nutrients available in seawater. This will permit to improve better quality of bathing areas and better control of water near the marine discharges of the depuration plants and better quality of depurated water in general.

We will be the first to establish new Adriatic guidelines and a common measurement model for more efficient waste water treatment management - if we all use the same measurements system, we empower the efficiency of our research outputs and keep control overall in order to guarantee clean bathing waters and the ecological level of marine and coastal ecosystems. Remember, clean seawater means healthy life for all species and a better habitat for all!



Our key messages, in particular with social media, will be sometimes even shorter, because we will need **to pitch** the media or public attention immediately: *"For better quality of Adriatic Sea "* or *"How do you care about Adriatic Sea?"* 

The **media considers themselves royalty** and we need to play their rules and give them what they are asking, as also suggested by the programme communication seminar:



#### You'd like to pitch the media but you don't know how?



The most successful pitch with a media is the one that gets a response – an engagement with a journalist, with an editor, with a curious and engaged citizen, student, association, politician that will disseminate our message spontaneously or that will contacts us to know more.

So generally, we must:

- ✓ Be clear, concise, compelling
- Speak in a normal accessible language (no technicalities and if they are necessary, explain what they mean)
- ✓ If you use abbreviations (e.g. WW, DP... ??) do explain, the others don't know what your abbreviation stands for.
- Make it easy for the eyes (make sure there is not too much text to go through, make it bullet points, do some BOLD letters).
- Do not send press releases immediately: it is a dead message, if it feels like homework for your editor/journalist. Media and also PUBLIC do not want this initially, but a short thing that grabs the attention:

•• **E.g. of a dead message** *"ADSWIM is an Interreg project built around the urban wastewater (UWW)* and depuration plants (DP) and it aims of assessing whether the treated UWW, etc.....) *"* 

NOTE: it can appear as the usual European stuff, boring, annoying ... one of the thousand similar messages!

E.g. of a viral message "The summer is ending, and we are still dreaming about our vacation at the seaside. Have you checked the quality of sea before dipping in? The Italian and Croatian scientists have found out that.... "

NOTE: much better. A general issue and a phrase that is interrogative and stimulate curiosity...

When you see that there is an interest around your viral message, it is time to send additional information. Media do not want this initially, but a short thing that grabs the attention. The journalist /editor will tell us when he/she wants more information. Now it's time to hit with a well-done **PRESS RELEASE** or an **interesting story or an interview with our scientists or experts.** The objective of our communication is to **disseminate our scientific work, our results and our impacts on the territory and on society**. We will concentrate on concrete places and names, and explain the work in a simple "cause and effect" manner.



#### e.g. of SUPPLEMENTAL INFORMATION:

TIP: Give names, references of the persons involved, it would be more personal and real: e.g., "Dr. Susmel from University of Udine says that..."

How are we going to improve the quality of the Adriatic Sea and coastal areas?

We are developing a **rapid monitoring system thanks to optical biosensors** for measuring microbiological pollution indicators (for measurement of costal bathing water quality indicators).

We are testing a new urban water treatment process and control of seawater at discharges plants by developing an aerobic granular biomass and photo disinfections system (for the removal of pathogens of infectious diseases passing through bathing water).

**NOTE:** The development of biomass in the form of aerobic granules is being studied for its application in the removal of <u>organic matter</u>, <u>nitrogen</u> and <u>phosphorus</u> compounds from wastewater.

We are examining **new analytical techniques - mapping the pathogens and correlate this data with the hydrogeological model or a particular are**a (for testing organic and inorganic nutrients and trace elements that we associate with the occurrence and growth of microbial contamination)

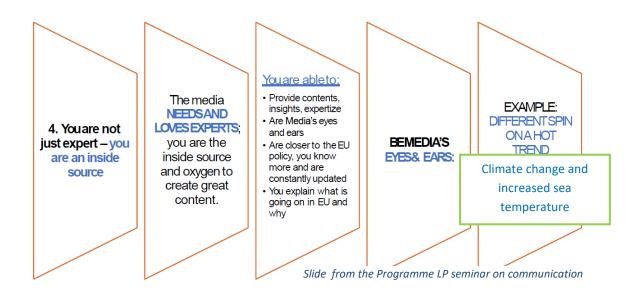
Where are we working?

In Italy from **Pescara, Marano Lagunare, Udine to Trieste** and on Croatian side of the Adriatic Sea from **Pula, Zadar, Split to Ploče.** 

TIP: when you find a difficult notion, try to give some explanation or suggestion in order that can be comprehensive also to the reader. Give more information why this is important and what it stands for by give simple examples – a **short Wikipedia tip!** 



Considering some of these simple communication techniques and to conclude our indications on communication, we are proposing the final approach and suggestion from our Programme Communication Manager, that we have personalised it with our theme example:



Finally, we would like to precise that in addition to the communication plan that represents a general tool for our communication activities, a dissemination editorial plan will be created as an annex to this document.

The editorial plan is a six-month schedule or an annual plan that involves all PP in communication/exchange of good communication practices and optimizes the effective usage of different modes of promotion and diffusion. It identifies in a chronological monthly table:

- all the possible stakeholders and classify them in different groups,
- all mechanisms and actions that can maximize the exposure of the project to the largest possible audience, such as newspapers, radio, as well as social media and web.



# 4. Communications Main Goal and Objectives

In previous chapter, we examined the project goals and how to deal with them from the communication point of view, here we can find main communication objectives, which will help us to achieve the project aims, and to obtain the change tackled in the Programme area - 3.3 goal.

Our communication approach and activities will support achieving a change in at least one of the following characteristics of the target groups:

#### awareness and knowledge

We will inform and influence our general public and education and training organizations about <u>more environmentally friendly and innovative approaches, trends</u> and models of protecting and improving the quality of the bathing waters through the <u>managed use of urban treated waters</u>. We will increase knowledge in citizens about the water depuration process efficiency and the reuse of depurated waters as a strategy for natural resource sustainability.

**Communication tone of voice:** As the theme that we are dealing with can be seen as a very specific technical issue, difficult to understand by everybody, we will **link our key messages to the importance of the healthy seawater** (e.g. "Healthy sea means healthy habitat for all and better living for all", and also "We are all looking for a safe and clean bathing place during summer, don't' we? So let's engage all that we have a safe and clean coasts and a living sea") **and to the global water issues and goals** (with a holistic approach: the Human activities affect marine ecosystems. Pollution, overfishing, the introduction of invasive species, climate change impacts including seas acidification and deoxygenation and many other competing activities have been registered, so we need to adopt instruments and treatments to preserve water as natural resource, because our lives depend on it. However, our messages will be positive – to every threat, we will give a possible solution and a positive attitude: "Bad water is bad for you, but safe water is key to life — and good for you!"

We will create a positive campaign **"Do you SEA? - For a better quality of the Adriatic Sea - a healthier habitat for all",** that will point out project issues.



#### • Attitudes

We will stimulate regional and local development agencies, policy makers, SMEs and business supporting organization, universities and research institutes to share environmental information and data with our research results and to transmit them to difference levels of governance to create synergies between different stakeholders and to reach the Programme goal. We will rise awareness to change attitude and accept the need for a better approach and define a cross border model and shared guidelines to manage the wastewater treatment plants. We will show them the state of environment, the tests and project research outcomes in order to demonstrate the effectiveness of our work and to intervene on legislation and become a best practice for other areas of the Adriatic Sea. We will boost entrepreneurship by promoting healthy water, healthy sea and economy related to the environment issues.

Communication tone of voice: Our key message will be more technical but still simple. We will use examples and stories to present our outcomes. The researchers will become ambassadors of the results and will present the project work in order to reinforce the scientific credibility and authority. The representatives of public and private partners' units will become our supporters by releasing interviews and statements in order to reinforce the project analysis and research: (e.g. "Science can help to restore the balance of nature. A scientific approach is needed when we are dealing with natural resources"). Best examples, studies will be shown. We will follow the international agenda (World Water Day, World Environment Day, World Biodiversity Day, World Sea and Ocean Day, EU publications on the issue, Meritimedays). We will monitor the ongoing events and happenings on the territory (whether and climatic phenomena, regional tourism agendas, etc.) in order to link the events to our theme and outcomes and to create a friendly approach and connections with the territory. We will promptly respond by creating a news or a press release and share them through website and social media that most of us already have. We will try to create contacts with other EU funded research project working and create related topic cross-project demonstration. Finally, we find it worthwhile to profit from existing meetings and conferences and to collaborate with others to amplify our work. Our key message: "A use of a global model of measurement and maintenance of high measure and monitor standards can prevent pollution and boost circular economy."



# • Practice

By making target groups a part of the project activities we will influence their actions, making them participate to our work and see that water issues regard us all. They too can contribute and **become promoters of sustainability and resource conservation, and water protection**. Put in practice, by showing to the stakeholders our work, means give them the possibility to share direct experience with people involved in the project (researchers, expert, technicians, public managers, and operators). It is certainly the best way to reinforce awareness, knowledge and attitude that we will do with two big target groups in different manner as we have already presented in this chapter.

**Communication tone of voice:** Our key messages relate to science dissemination approach in order to inform about the project activities through direct experience based on a pragmatic explanation. Contemporary, they will focus on the campaign "Do you Sea? For a better quality of the Adriatic Sea- a healthier habitat for all", giving the opportunity to the stakeholders to participate and respond to the call to action and become promoters of good attitude and project results. We will bring our public to join the national/international events (World Water Day, World Environment Day, World Biodiversity Day, World Sea and Ocean Day) on local level and we will show their participation through website and social media as a global action. We will organize workshops for experts and students on University level and promote the exchange of the test results and output of the project. We will bring partners representatives to join major EU events and create synergies with other EU projects and Programme projects (EU events, Meritimedays, Adrireef Festival, Asvis). We will create a VISITOR PROGRAM for schools (elementary or secondary schools), for citizens and for expert in order to bring target groups representatives to the relevant locations related to our project work (depuration plants, treated wastewater discharge points spot, seaside coastal areas). The Visitor program will bring our "CALL to Action" to "TAKE ACTION" level and will have a single structure for all targets with specific objectives and actions declined by target and by territory. The focus will be on the mission "Test and taste your water!". For the kids we will focus on the presentation of a depuration plant and how does it work through an education laboratory "Build your own depurator!", before the visit.

**Following tables** shows primary and secondary target groups, characteristics we will strive to influence during the project implementation, key objectives for each target group, basic key messages aligned with target groups' interests to command their attention:



TARGET with indicator of measurement and characteristics to change through project communication		Communication Objectives	Key Messages	Potential Communication Channels/ Tools		
Primary target groups						
General public (600.000)	Awareness and Increase knowledge Practice	Inform about current state of the managed use of urban treated wastewaters and uneven quality of seawater in the Adriatic Sea. Inform how can we improve the water conditions and reach the EU goals.	"Do you SEA? For a better quality of the Adriatic Sea - a healthier habitat for all." "Defend the Adriatic Sea by preserving its ecological balance." "AdSWiM – on the sea side." "Reuse of depurated waters can preserve water as a natural resource!" "High water quality standards for a better living" "A healthy and protected environment for all species and habitats" "A Quality water for all" "A clean sea matters!" "A clean sea matters!" "Don't skip the dip! Check the AdSwim"	<ul> <li>Project website and PP websites</li> <li>Social media (FB, twitter, Linkedin messages)</li> <li>1 Article/publication showcasing project objectives in journals, magazines (general)</li> <li>Flyer in ITA/EN</li> <li>Poster, Roll up</li> <li>1 Brochure in EN</li> <li>2 Infographic videos (one at the begging to objectives and challenges, one at the end to show the main outcomes) in EN with ITA/CRO subtitles</li> <li>2 Events (1 per country)</li> <li>1 visitor programme 2 visits for citizens (1 visit per country).</li> <li>Synergies with participated local/international events.</li> </ul>		
Education and training organizations as well as universities and research institutes (16)	Awareness and Increase knowledge Practice	Improve awareness and knowledge on different level of education about sustainability and resource conservation. Inform about water protection and biodiversity.	"A clean sea matters!" "Defend Adriatic sea by preserving its ecological balance." "Water cycle and recycle." "Reuse of depurated waters can preserve water as a natural resource!"	Project website and PP websites Social media (FB, twitter, Linkedin messages) 1 tailored publication on a Specific Magazine (showcase of results) 1 visitor programme with 2 visits for schools (1 visit per country) a Workshops and study visit per country. Synergies with participated local/international events and EU projects.		



	-			
Local, regional	Awareness	Inform about current -	"Together we can preserve better	Direct communication (emails, skype,
and national	and	local and cross border status of treated water	our Sea and our economy."	personal and group meetings)
	Increase knowledge	management and		Social media mentions (FB, twitter,
public authorities	Change attitude	quality of water.	"A cross-border integrated	Linkedin messages)
(6)			management of water resources to restore the disturbed nutrient	PP website mentions and local newspapers
Regional and		Informing about the	balance that affects the food	Project meetings and gathering.
-	Share	project achievements.	chain of the sea".	Project website.
local	onare			Flyer in ITA/EN
development	information in a	Raise awareness for		Poster, Roll up
agencies		having a common and shared model and		1 Brochure in EN
-	pragmatic way	governance strategies.	"A use of a global model of	
(6)	to change	5	measurement and maintenance	2 Events (1 per country)
			of high measure and monitor	1 visitor programme 1 visit
	attitude		standards can prevent pollution and boost circular economy.	for experts (1 visit per
				country).
				Synergies with local/international
	Duration			events
	Practice			
CD4Es and	Awareness	Inform about current		Direct communication (emails, skype,
SMEs and	and	state and future		personal and group meetings)
business	Increase knowledge	trends	"Preserve water and sea and you	Social media mentions (FB, twitter,
supporting	-		will preserve your economy."	Linkedin messages)
organizations	Change attitude	Raise awareness for		PP website mentions and local
organizations		need a common		newspapers
(12)		model and guidelines		Project meetings and gathering.
				Project website.
		Informing about the		Synergies with local/international
		project achievements		events and vistor programme.
NCOslossisti	Share information in a	Secondary targ	· ·	Social Media mentions
NGOs/association	pragmatic way	Info project achievements about	"Do you SEA? For a better quality of the Adriatic Sea - a	Project website
	,	the project actions	healthier habitat for all."	Dissemination events
Public (out of project	Awareness and	Inform about the	"Defend the Adriatic sea by	Project website
areas)	Increase knowledge	wastewater issues.	preserving its ecological	Dissemination events
	interest interested		balance."	
Local, regional and	Awareness	Raise awareness for	"A use of a global model of	Meetings
public authorities	and	having a common and	measurement and maintenance	Project Website
related to the Adriatic Sea area but not	Increase knowledge	shared model and	of high measure and monitor	Study visits
covered by the project		governance strategies.	standards of the sea can prevent pollution and boost circular	
			economy."	



# 5. Project Visual Identity

Visual identity of the project will make sure all communication activities and tools are visually aligned. By following visual identity guidelines, we will achieve better recognition and add brand value to our project's visibility. According to Interreg Italy-Croatia Programme visual identity guidelines, AdSWiM will share the programme's brand in the colors of the priority to which the project belongs to and the project acronym below.

The logo of the project plays a role of utmost significance in creating brand association

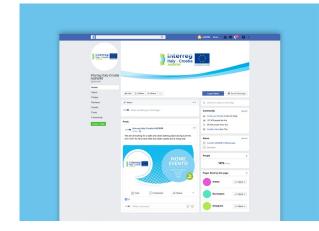
regarding visual communication and should not be recreated in any circumstance. The project logo must be always included in all communication materials produced both at programme and project level. It must be placed in a central and

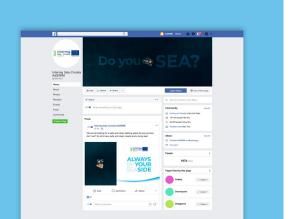


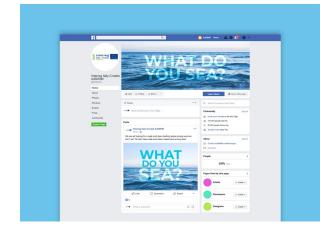
visible top position of the material (in the first/main page) and it can never be smaller than any other logo included in the same material. Advice of the Joint Secretariat is not to include other (project partner's) logotypes along with the main Interreg logotype on any produced material. Nevertheless, partner logos can be included, but project partners must respect the EU flag size rule (For details see the Programme Brand Visual Identity Manual that is shared on our google drive intranet). Here are some samples of the FB posts, and avatars, and some mockups for the Facebook page:





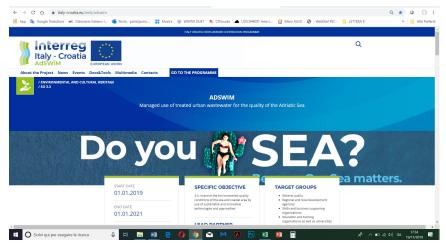






These are some examples of the graphic work on social profiles that include brand design and campaign design related to the header, posts or the avatar created for each social media involved.

Also the website will change the image according to the Campaign or event that we will present.



The complete visual identity of the project regards the iconographic elaboration of:



#### PROJECT COMMUNICATION AND MEDIA KIT

		Image/format
EVENT KIT	COVER	Word/pdf
	INVITATION	Word/pdf
	LOGO	Crmk/rgb
	POSTER	Word/pdf/ illustrator/PS
	BADGE & SPEAKER SIGNS	Word/pdf
	KEY VISUAL	jpg
	MAP	jpg
	<b>REGISTRATION LIST</b>	
	ROLL UP	Word/pdf/ illustrator/PS
	AGENDA	Word/pdf
	MINUTES	Word/pdf
	PRESS RELEASE	2 versions
	PRESS clipping	excel/pdf
	MEDIA LIST	excel/pdf
VISITOR PROGRAM KIT	CITIZENS	Word/pdf
	STUDENT	Word/pdf
	EXPERT	Word/pdf
OFFICE PACK	WORD	WORD vertical/horizontal
	EXCEL	Excel
	POWER POINT	
SOCIAL MEDIA	FB PROFILE	
		FACEBOOK HEADER PROFILE 400X400 FACEBOOK COVER IMAGE 851X315 and
		1200X675
	TWITTER	HEADER IMAGE 1500X500
		TWITTER PROFILE 400X400
	LINKEDIN	PROFILE COVER 1584X396
		PROFILE AVATAR 400X400
WEB SITE		IMAGE CARD 450X280
		SITE HERO IMAGE 1920X300
FLYER	A4	Pdf /printing format
BROCHURE	A5	Pdf /printing format
ARTICLE		
PUBBLICTAION	A4	Pdf /printing format
VIDEOINFOGRAPHICS		WMV/MP4 or similar formats



# 6. Communication tools and methods

In relation to the target groups and communication objectives, we have already mentioned the primary tools and channels that we are going to use. We will define here the best channels to get to each target group. Having in mind the cost-effectiveness of each channel, we will devise a strategy that will enable us making, with the available resources, the biggest impact.

# 6.1. CREATION AND MANAGEMENT OF DIGITAL TOOLS

As a main online touchpoint, AdSWiM will you the project website and social media (FB,Twitter and LinkedIn).

# A) PROJECT WEBSITE | www.italy-croatia.eu/adswim

The project website is set up within the Programme website and it follows the standard structure of all the websites projects of the programme:

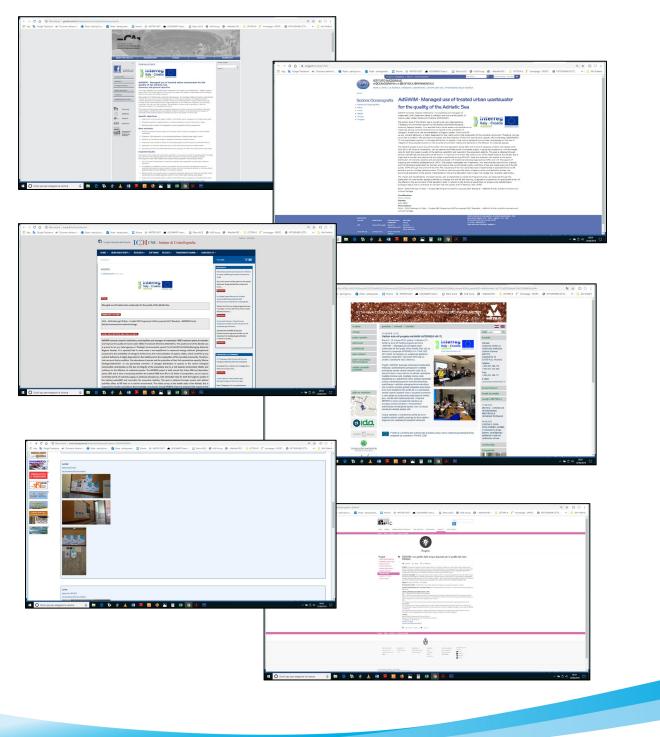
- About the project
- News
- Events
- Docs & tools
- Multimedia
- Contacts

/BOYNDOMNINTAL AND CULTURAL HEBITAGE	Managed use o	ADSWIM If treated urban wastewater for the quality	of the Adriatic Sea	
	554F DAY 01.01.2019 IND DAY 30.05.2021	SPECIFIC OBJECTIVE 3. Instant frie controlleration grantly confidence of free case on example the totage and appearations	tractr cacups     Uner on:     "     "     organization     for the sense of t	
			Education and twining	

It is our responsibility to create content and update the website (all content must be in English) regularly. That is why we are going to create **a monthly editorial plan.** Joint Secretariat recommendation is to have new stories, documents, images and other project related content uploaded in regular times, but at least some of them monthly or every two weeks. **The PP1** (Municipality of Udine) is responsible of the website management and info and media collection from the partners. On the other hand, all partners in the startup phase will create (or have already done) a contribution on their corporate/institution/organization website. The internal page/article/editorial must present the project description, duration, partners, overall budget and



contacts. Here are some examples of the partners' website that have already presented the project:





C O A skoptD(co.pr)ph)(pp)(1)(pp)(	• C Q D Non Scale   generalized http://program.iproject/Add/0004772-ch-0002_carer1
III App 🖕 Copp Instance of Doceneo Intervol. 🔹 Anno apripant. 🔹 Anno apripant. 😩 Marke B 100000000000000000000000000000000000	kyp 🕼 Google Teachers 👐 Disconsis Indexes), 🎕 Anno-persylamis, 🎕 Anno-persylamis, 😫 Norma 🐲 VATERDOLF 🔺 UDCANDET An stol
a imposite to the second and the sec	
Subscience and Subsci	PODITINA SUIDIN UKUZI PODILUMI IPODILUMI PORKACQI ZEMARTINET DINAMA KOMINAT
и нам.: изоциять возменноваль инстальноводь висить.	Avera standarge sala - (*egrani) projeti Allahiti ayar Andržiteli II. J. Janan Janan Janah
EU projekti	AddSWMA - Upraviano koristenje počeskom korumalnih upravlakom koru
Freedow AdVMM Morrey Buly-Crusta	And on the formation of
	Annual     Approximation and approximately     Approximation and approximately
inger "Jangker entrege proteinet einerven ihn einer eine als als einer eine einer einer einer einer einer einer 2016 gelan. Spin (Jangker) einer eine	promision controls for spring top the top truthout top top the top truthout t
terativo da se a advances monjo trazis francejna, Goldina, Tanzimeni in ligente ana valentete na stratistica da Jabelania moni, kan era prima valennia konstructivo france francejna prima da stratistica da prima prima ma ato era monitazijan spalne nameja, na valeta nas zasaci upodažimenti kajazite ni tedera zaplana.	territory production 2 functions of the production proves     extended and production of the production provides     extended and production of the pro
Ingeliters as paids prologenities integranes spandulips index massima wink has present approximation promotions avoided in https://www.has. apple.integranes.integranes.integranes.integranes.integranes.integranes.integranes.integranes.integranes.integra	to prior any prior and prior and a state of
	🔘 Sone dia ka eksena 🔰 🖬 6 🗗 6 🚏 🐐 👔 🎽 🖬 🖉 🚳 📼 📓 📾 🚺 🚳 🖉 🖓 🖓 🖉

Website content will reflect our project's goals and our target audience needs. When creating a content for the website we should have in mind how our target audiences think and speak about the topic of our project, and base the structure of our content on that. This will benefit our search engine optimization (SEO) efforts also, and position our project better on search engine on our targeted keywords which are:

**ADSWIM** Sea Adriatic Water Environment **Biodiversity** Interreg Italy Croatia **Climate change** Water treatment Wastewater Water cycle Water management **Sustainability** resource conservation protection bathing water

And more specific, technical ones:

rapid monitoring system



optical biosensors aerobic granular biomass photo disinfections system pathogens infectious diseases organic matter nitrogen Phosphorus hydrogeological model microbial contamination electrochemical and microgravimetric (EQCM) biosensors MIP (molecularly imprint polymer)

These keywords will be also used for **social media tags.** Of course, we tag also **the partners names and locations** (Pescara, Marano Lagunare, Udine, Trieste, Pula, Zadar, Split, Ploče).

To attract more visitors and to serve as a relevant source of project topic related information, **content** should be communicated in a simple way, not using complicated words and phrases, it should be useful, up-to-date and factual, and it should be consistent and regular. The editorial plan and the articles will focus on following topics:

- Information about project goal and objectives
- Presentation of each partner's organization
- Presentation of previous successful projects related to this project or with a similar goals
- Featured articles covering good practice, goals and topics
- Interviews with stakeholders, partners covered by the Project
- Coverage of project related activities (project events, project plans...)
- Challenges faced by the local population and how the Project will face them
- Useful research information related to the project topics

#### Voice and writing style

Communication should portray openness, warmth and friendliness that accompanies our organizations' accomplishments and drive, and spirit of the Programme.



When **writing content**, we will keep in mind this writing personality: strong sense for organisation and responsibility, but with an equally strong down-to-earth appearance, and a just right sense of humor. As we pointed out, we will try to write in a conversational style, as we are telling a story to a friend, not issuing governmental press releases. We will try to use the active, rather than passive voice and think like the audiences to whom you are speaking. Some writing recommendations:

- Don't let pride come across as arrogance: when describing success, keep it honest and go easy on the superlatives.
- Try to use as little as project management related lingo and acronyms as possible (like PCM, TBC, interim report...).
- You're writing for web, where people attention span is very low: don't write long paragraphs, break text into smaller, scannable chunks.
- Try to come up with interesting headline.

# B) FACEBOOK PROJECT PAGE | www.facebook.com/adswim

Project communications team will grow organic traffic by publishing and curating project topic related content on a regular basis and engaging target audiences in a meaningful conversation about the challenges they are facing when water sustainability topics concerned, and how we can jointly overcome them.

To amplify the impact of the project, besides content creation and curation, we will encourage target groups to share their experiences, insights, discoveries, photos, and videos connected to project topics. With that in mind we will use following hashtags: **#adswimproject**, **#interregitalycroatia**, **#seawatterbetterquality**, **#preservingadriatic #wwtmanagement #water** A project official profile has been created:

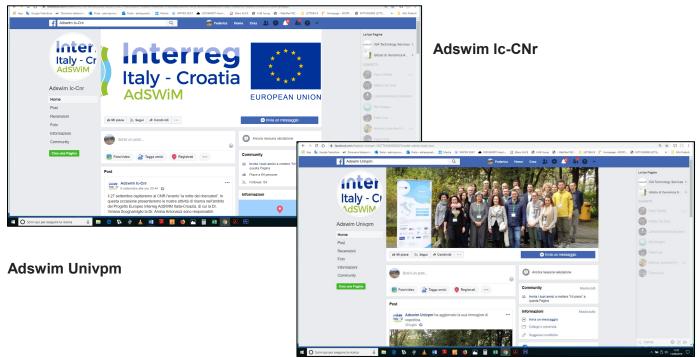


Project FB profile: www.facebook.com/adswimproject Project FB page name: AdSWiM Project Facebook HANDLE: @adswimproject Mail related to the profile: adswimcommunication@gmail.com



However, the partners can and are invited to create their own project pages, but it is highly recommended to join and share the posts in order to create more news and more traffic online.

Here are some examples of partners' project pages:



On official profile **@adswimproject**, posts should be published in English, but we will repost partners messages in HR/ITA. Translation of the posts to local language is appreciated, but it is not obligatory. Again, it is usefully to share posts and give likes from already existing corporate/institution/organization FB pages in order to create more traffic.

For Facebook content management, we will try to:

- subscribe to many accounts dealing with our project's issues or geographical area (the more you follow, the more you are followed);
- be active on the pages we subscribed to by linking, sharing and commenting posts;
- encourage other colleagues from the organization to join the conversation;
- mention (and tag) people and pages in your posts;
- try to be active on a weekly basis;
- always illustrate our post with media content;



- use Facebook manager to schedule and manage posts;
- try to respond to all messages, even the negative ones.

We will not use paid promotion, but we will try to build trust. (If the stakeholders trust you, they'll come back and become not just the audience you are speaking to, but your partners and trusted allies in promotion of your cause).

We must be aware of pros and cons of the Facebook application:

Pros

- largest community on the internet.
- several page administrators.
- management of milestones on the timeline.
- easy integration of links, pictures and videos.

#### Cons

- mostly used for private communication
- it takes a long time to build a community of subscribers.
- more time consuming than Twitter.

#### Sample Facebook posts

• (Name of the organization) invites you to the (name of the event). Come and learn how to participate in creation of more sustainable wastewater management. **#adswimproject**, **#interregitalycroatia.** 

• Check out what (Name of the organisation) is doing to solve the sea pollution in (Name of the place) **#adswimproject**, **#seawatterbetterquality**, **#preservingadriatic #wwtmanagement #water** (insert photos with project activity and a short description of each photo).

- Many thanks to you all for participating in (Name of the event). Together we will provide better quality of Adriatic Sea (Name of the city) #seawatterbetterquality, #preservingadriatic #wwtmanagement
- We were excited to see so many of you interested in **#seawatterbetterquality**, **#preservingadriatic #wwtmanagement**
- Did you know that #adswimproject is expected to produce a shared model and guidelines of #measurement and maintenance of high measure and monitor standards that can prevent #pollution in #Adriatic?



# C) TWITTER PROFILE | https://twitter.com/AdswimProject

A project official profile has been created:



Project Twitter profile: https://twitter.com/AdswimProject Project Twitter page name: AdSWiM Project Twitter HANDLE @adswimproject

#### Mail related to the profile: adswimcommunication@gmail.com

As far as content strategy on Twitter concerns, we will follow the Facebook recommendations. With that in mind, we know that the twits are shorter and request to be more concise in our messages. Tweets should be published in English. If there is enough space you can translate them to local language, but that is not the requirement. Again, partners are invited to create and tweet on their corporate/institution/organization profiles and help us to do traffic.

#### Tips

- Include media content (pictures/video)
- Follow other accounts dealing with our project's issues
- Follow partner regions, policy-makers and local regional press accounts
- Encourage your colleagues to join the conversation and use AdSWiM hashtags and **#interregitalycroatia** in their tweets.

Be aware of Twitter pros and cons:

Pros

- most active community;
- used by many professionals, policy-makers and journalists;
- ideal to inform and get informed quickly;
- building a community of followers is relatively fast.

#### Cons

- very limited writing space, we have to be very synthetic;
- no formatting options;
- we must tweet regularly to be interesting to our followers.



# D) LINKEDIN GROUP| https://www.linkedin.com/in/adswim-project-a35513193/



A project official profile has been created:

Profile name: AdSWiM Project

Mail related to the profile: adswimcommunication@gmail.com

As far as content strategy on Twitter concerns, we will follow the Facebook recommendations for posts. Linkedin post should be published in English. If there is enough space you can translate them to local language, but that is not the requirement. Again, partners are invited to create and post on their corporate/institution/organization profiles and help us to do traffic and repost the project managers.

#### Tips

- Include media content (pictures/video): linkedin post reach more audience if a photo, video is attached. A new post reaches better position in general home page in confront of a repost message.
- Become profile friend and follow other profiles dealing with our project's issues.
- Follow partner regions, policy-makers and local regional press accounts.
- Encourage your colleagues to join the conversation and use AdSWiM hashtags and **#interregitalycroatia** in their posts.

Be aware of LinkedIn pros and cons: **Pros** 

- an active community of professionals and experts used by many professionals, policy-makers and journalists;
- ideal to inform and get informed quickly;
- building a community of followers is relatively fast.

#### Cons

- very limited writing space, we have to be very synthetic;
- some formatting options;
- we must create a group of followers and post regularly to be interesting to our followers.



# 6.2. COMMUNICATION AND MEDIA KIT PRODUCTION

Traditional media, local on spot event and actions will be supported by **Event and Office Kit and media kit** - a prepacked and personalized set of promotional materials that will be produced and distributed to inform, to raise awareness and to support the events and the project VISITOR PROGRAM.

Some media materials (Flyer, Brochure, Article, Press Release, Video infographics) will be created ad hoc for the project by our communication team.

Printed copies of materials will be limited for dissemination purposes during events and meetings to respect the ecology and the spirit of UE Programme.

# **Event and Office Kit**

For everyday internal and external communication, a coordinate visual identity with templates has been provided including the complete office pack (Word, Excel, Power Point) and key visuals, based on the Programme models. For internal communication and reporting process, we will be using the already prepared templates (press clipping, media list, key visuals). For the organization of the events, templates models of invitation, cover, agenda, badge and speaker signs, and minutes, press clippings, media list have been produced in the startup phase. For the future personalization, our communication staff will elaborate the necessary ad hoc versions. All documents are shared on a common project google drive.

# Poster and Rollup

Within six months after the approval of the project, each project partner has to place at least one poster with information about the project (minimum size A3), including the financial support from the EU, at a location visible to the public, such as the entrance area of a building. The poster needs to stay visible for the whole time of the project duration.

Rollup is an instrument that can be used for conferences, events (KickOff Meeting, Final Conference and other internal and open events and meetings).



Poster and Rollups should be created by using the template provided by the program. They can be personalized (we suggest to get in contact with the communication management staff that will be glad to prepare the personalization of the posters for you).

# **Flyer and Leaflet**

A project flyer (leaflet A4 format) will be used for the events and it will be done in Italian, English and Croatian languages in order to reach the public and present in short, the project objectives. The flyer will be prepared in the second project semester. Leaflets will be distributed to stakeholders and target audiences during project implementation phase, especially during public project events. Leaflets will serve the purpose of building awareness of the project and its components among target audiences and user groups inside the region. Printed copies will be limited for dissemination purposes during events and meetings.

#### Brochure

A project brochure (A5 format) in English will support more institutional communication as it will present in detail the partnership, aims and goals and the project results. The brochure will be prepared by the end of the fourth semester. Printed copies will be limited for dissemination purposes during events and meetings.

# Articles/publication

As it is shown in the chart regarding tools and targets, two articles will be elaborated for displaying the project outputs to be published on journals and magazines. The first one will focus on content for general public target group, whereas and the second one will be created for experts and technical target group. All partners will contribute on national level to the elaboration of content (ita/cro) and will be coordinated by the PP1. The articles will be published in the last project semester.

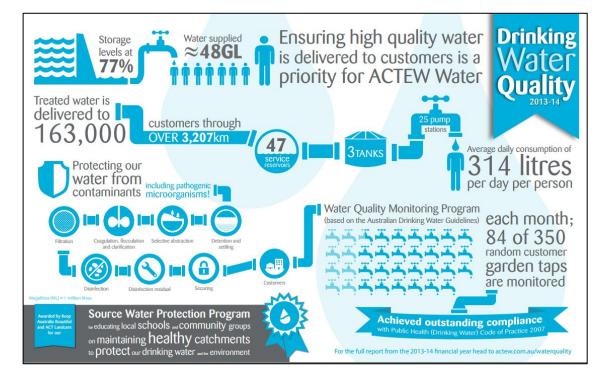
# **Video infographics**

We will produce **two video infographics:** one in the first implementation phase and one in the final project phase. The video infographics will be produced in English with Italian or Croatian subtitles. A video infographic is an excellent tool for viral communication through social media and




website. Video infographics are also known as "animated infographics." They are created by combining various animations to create an informational video that helps explain data in an engaging way. One of the biggest advantages of video infographics is that they integrate various types of media into one presentation that you could not do with static infographics that rely on pictures only. Video infographics are more easily shareable than static infographics and they more likely to be shared due to the interest in video. Video infographics tend to appeal more to people who prefer moving pictures and animations to static images.

The first video will be structured on a positive campaign "Do you Sea? For a better quality of the Adriatic Sea - a healthier habitat for all" viewing attractive infographic visuals and animated scenes to highlight data on the water issues and project objectives. The second video will be structured as a response to the first one by presenting the project results and outcomes and the solution to the seawater pollution and quality standards of management of urban wastewater. Here some examples of static infographics regarding water theme that will inspire us:







The materials will be shared mainly online through google drive space created as intranet for sharing of files, data, photos and media materials.

# **Press Release**

We will produce two types of press release models and create two press coordinate releases in English to share with partners for common events (like Kickoff Meeting or Water Day celebration, etc., Final Project Conference).

Before writing press release, ask yourself *"do I have strong enough reason to write a press release?"* If the answer is yes, then consider following:

- Choose a **clear, short headline** in which you clearly state what the reader is going to learn if he/she dives into the article.
- Identify your audience and choose the right style accordingly (serious or funny, specific or general). If the press release must be sent to different targets, change your style/angle (and even the content) to make it useful.
- One catchy tip is to include a question in the opening line to get the reader's interest. For example: "Have you ever wondered how we can manage the treatment of our urban wastewater in a more sustainable way? The AdSwiM project solves the problem for you!"



- Remember that the project technicalities are often the least interesting thing for a
  journalist, and he/she will not be impressed by explanations of budgets, ERDFs,
  long organization names etc. They want to see where the local story is, what is the
  concrete benefit to people. The main message to get in is that this was brought to
  the people by the European Union funding in cooperation with other European
  countries.
- Make sure that the **EU funding is mentioned** in the article/news.
- Use **correct grammar** and proofread for errors and typos before sending out the information.
- Add **powerful high-resolution photographs** or drawings that depict your press release.
- Use the communication unit/s of your institution and your partner's institutions to disseminate the press release through their media databases. Involve the project's partners on it!
- Try to link the press release to a special moment of the project: e.g. invitation to a
  project event, production of one output and coordinate with the communication
  team (adswimcommunication@gmail.com).
- Use press clipping model to archive the media publication with links or infos related and inform the DTP JS about all the project appearances in media and the webadministrator of the group to publish the news on our website.
- Use and share with other partners **media list template** in order to coordinate to whom you are sending your release in order to not overlap with other partners, especially those who work in the same territory or region.

If you need a help and a translation of the press release, contact you communication staff.

# 6.3 EVENTS AND VISITOR PROGRAM

The project includes a creation of EVENTS

Creating of promotional events (4 events in total 2 in Italy and 2 in Croatia. Two of this will be to inform general public, two more specific and oriented for the local authorities and SMEs) on the occasion of International Days related to water and environmental themes - World Water Day, World Health Day, World Biodiversity Day or Climate Change Day and World Sea and Ocean Day.



- ✓ Participating at the major events and creating synergies with other EU and Programme projects - EU events, Meritimedays, Adrireef Festival, Asvis, Udruga Sunce (Zaščita mora project) ecc.
- Development and organization of local and national workshops to present results from analysis and pilot actions and discuss the issues with relevant stakeholders and experts.
- Launch and final event (KICK OFF MEETING AND FINAL CONFERENCE): launch will be held in Udine (Italy), whereas final conference will be held in Croatia. Relevant stakeholder are invited (EU Water Management Associations – EUWMA, CEMR, Programme Authorities, Committee of Regions, European Enviromental Agency – EEA.
- ✓ International exchanges between delegations of Italian students in Croatia and vice versa will also be expected.

A campaign *"Do you Sea? For a better quality of the Adriatic Sea, for healthier habitat for all"* will be the main theme for CALL to ACTION and then "TAKE action" for the **VISITOR program**.

Five study visits will be created to relevant locations (2 to Depuration plants Udine and Split and 3 to the treated wastewater discharge points). The program will have a single structure but declined by target and per country:

• Education organizations/schools

2 visits, one per country, with specific didactic module for students and school to be informed.

• General public

2 visits, one per country for citizens to become promoters on social media.

• Experts (SMEs, Authorities)

1 visit to become promoters of new attitude and push the unique model and protocol.

The visitors will be our focus groups on local levels (we will invite to join schools, teachers, citizens - families with children, middle-aged citizens with ecologic spirit and health life attitude, experts, SMEs' managers, touristic operators) and they will become promotors of our project on social and on verbal level. For this reason, the strategy of the Visitor Program Kit must be appealing,



involving, amusing and formative. One of the possible TAKE Action strategy can be **"TEST and Taste your water "challenge.** A quality water is tasteless, odorless and colorless. The participants are invited to bring a sample of water that will be tested and measured by our teams. Or vice versa, we can give to our visitors a small tester as a gift in order to check the water quality at their homes. During the visit they will become acquainted with the management of urban wastewaters, they will assist on the spot sampling, and they would have the possibility to have their sample tasted and receive the analysis by mail. They will become part of the project measurement and pilot area test. They will receive the project flyer and tailored made presentation of the visit.

Another possible TAKE Action strategy, for children will be **"build your own depurator"**, as it was tested by UNIVPM during the latest event (Researchers' Night in Ancona) in September 2019. Instructions for the classes that will attend the visit in order that they can do a preliminary work in school and get the basic knowledge of water cycle, wastewater management and the impact that it has on the society, the habitat and the economics.

# Workshops

Each PP will host at least 1 workshop sharing the organization with other national PPs and avoiding too much technical language.

The project will provide primary schools teachers with a **didactic module** based on the concept of **Take Action** by students on the promotion of water protection issues through public actions, so that students become promoters of sustainability and resource conservation topics and get the basic knowledge of water cycle and wastewater urban management. This module will be developed in collaboration with the Italian **LaREA** that is the Regional Environmental Education Laboratory of Friuli Venezia Giulia. It is part of the ARPA FVG and is a specialized public structure: a reference center at the service of all those operating in the region in the field of environmental education (EA) and education for sustainable development (ESS) **(www.ea.fvg.it)**.



# 6.4 AGENDA AND IMPORTANT DATES

In order to define better the agenda of events, of the visitor program, and in general of the communication activities, we analyzed the general world agenda and the UN international agenda with the topics relevant for our project. There are several international days that are celebrated on both Italian and Croatian level and we selected those who already produce relevant media interest. There are five dates that are suitable for our communication purposes:

March 22 – <u>WORLD WATER DAY</u> - the most important data for all our PPs and targets - so the most important events and media must be covered around this day.

April 7 – <u>WORLD HEALTH DAY</u> - in particular suitable for PPs (SMES and municipalities) with direct contact with citizens

June 8- <u>WORLD SEA AND OCEANS DAY</u> – one the most important data for all our PPs and targets - so the most important events and media must be covered around this day. Very important for scientific partners that will be brought on the primary level.


September 27 – is a date related with two international events – the first is <u>World Tourism DAY</u> - and is particular related for experts and SMEs (on both countries national touristic strategies that based upon the slogan of the Clean Sea). The second is based on the movement of <u>Global CLIMATE</u> <u>CHANGE MOVEMENT AND STRIKES</u> that deals with the young people and schools so we have to pay attention to this global movement. In details here, we can check on different dates:



Important annual dates	Occurrence	Celebrate on level	Communication approach	target
January 24	International Day of Education	international	pitch for digital communication	general public and education organisation
February 11	International Day of Women and Girls in Science	international	pitch for digital communication	general public and education organisation
March 3	World Wildlife Day	international	pitch for digital communication	general public and education organisation
March 22	World Water Day	international	EVENT/VISITOR PROGRAM	all target Groups
March 23	World Meteorological Day	international	pitch for digital communication	Experts
Aprile 7	World Health Day	international	EVENT/VISIT PROGRAM	all target Groups
Aprile 11	Italian national Sea Day	national	pitch for digital communication	Italian targets
May 2	World Tuna Day	international	pitch for digital communication	all target groups
May 22	International Day for Biological Diversity	international	pitch for digital communication	all target groups
June 5	World Environment Day	international	pitch for digital communication	all target groups
June 8	World Sea and Oceans Day	international	EVENT/VISITOR PROGRAM	all target groups
June17	World Day to Combat Desertification and Drought	international	pitch for digital communication	experts/education organisation
September 27	Climate change	international		all target Groups
September 27	World Tourism Day	international	EVENT/VISITOR PROGRAM	SMEs/authorities in particular Croatian target
September 29	Last Thursday of September World Maritime Day	international	pitch for digital communication	SMEs/authorities
November 10	World Science Day for Peace and Development	international	pitch for digital communication	all target groups



We also must follow global AGENDA 2030 and GOAL 6 and 14 and the events around the international agenda on local and international level:



On Italian level there are several events related, such as <u>Festival of sustainable development (June 3,</u> <u>ROME)</u> and find synergy with <u>ASVIS</u>, national alliance for Sustainable Development.

On Programme level, we can find synergies with project like <u>Adrireef</u> and Ravenna Festival, held in August.

On Croatian level, there are events like <u>COASTDAYS</u> in Split that are again interesting for the promotion of our activities.

Again, we can search synergies and promote our video infographics on <u>AquaFilmFEstival</u> in 2020, or in October to <u>Venice Festival dell'Acqua</u>.

We can link on local level with sports events like MARATONINA of UDINE where CAFC partner is already engaged. We can link IZVIR PLOCE partner again with some natural excursions and activities, etc.

We can link also our events with Researches' international night that is celebrated on 27/29 September.

For this purpose, a Partner agenda will be done with the editorial plan in order to catch important moments of PPs engagement and present AdSWiM Project.



## 6.4. MEDIA EXPOSURE and primary model of communication

#### **Articles/ publications**

Articles will be published in daily newspapers, specialized magazines, and other media at national and regional level. A list of target media (media list template) will be drafted with the contribution of each partner and will be used to promote project's results and Best practices.

#### Flyer/Brochure

Flyer and Brochure will be print for dissemination purposes during the event on local level by each partner and for the institutional communication. Print is not necessary if they can be sent by mail or archive on digital supporters.

#### Radio/TV appearances

The participation in local TV/Radio shows and news on local TV and radio during programs will be scheduled in each country in order to give the maximum visibility to the project's ongoing activities and preliminary results.

To break through the clutter and arouse the interest of the media for our project we will put an emphasis on **storytelling** as a technique to push our messages even further. Storytelling is a technique suitable for all our communication activities:

- website and social media
- public events
- social media
- traditional media
- personal meetings

Story is just the beginning, and everything that is considered communication – comes later. When creating a message to media - start with a good story and then go on with the facts. If you tell a good story, the person who are you talking to will start asking questions. Compared to other forms of communication, storytelling has a number of unique abilities. It can help capture your audiences' attention and build your mutual relationship. It connects with the decision-making areas in your audiences' brain and makes you and your project easier to remember. It can literally increase the value of your project or highlight your main idea by moving it to another context. Stories are contagious and spread by word of mouth. They let you be more original and stand out



from other messages your audiences receive daily. And unlike a presentation, your audiences want you to tell them stories.

#### **Press Conferences**

Press conference is an event where media outlets are called together to cover a newsworthy event. It is a cost-effective way of promoting a project, because successful events can be organized on a small budget, and the resulting news coverage is similar to free advertising. To be successful, the topic or event should be newsworthy or of significant interest to the general public so that media outlets are more likely to send reporters to cover it. For AdSWiM project main press conference opportunity will be the **KICK OFF MEETING** and **FINAL CONFERENCE** that will serve to launch and to close the project.

However, also the events and meeting can be presented by a press conference. Before organizing the conference:

- select the proper venue, that can host all media people,
- select the presenter and one or two additional speakers relevant to the topic, and or interesting to the media;
- select the date and have in mind other events to avoid overlapping (so please, follow the editorial plan and inform your CM);
- prepare media kits (press release, info about the project, contact information, promo, goodies) to distribute to journalists at the conference;
- be ready to give interview/short statement to TV crews before the conference (have a representative of the organization ready);
- brief all the presenters/speakers with important information about the project;
- try not to exceed 15-20 minutes and leave time for journalists' questions.

#### **Promotional items**

Each partner is free to design and produce promotional items suitable for distribution as promotional kits to stakeholders during the local dissemination events (e.g. pen, bags, -shirts etc.). The production of items should feature Project, Programme visibility elements, and follow the brand manual (you can find in the google drive intranet – communication files).




## 7. Communication Flowchart

Each partner organization appoints a communication manager who is responsible for implementation of the Communication plan at the partner organization level. Lead Partner appoints Project Communication Manager (PP1) who coordinates communication activities on the project level. All together, they form AdSWiM Project Communication Team.

Each project partner:

- Provides inputs to AdSWiM Communication Plan (ACP) presented at kick-off meeting by PCM.
- Creates target groups & stakeholders DIRECTORY and media list: names, functions, email addresses of people concerned.
- **Prints 1 Rollup** and posters for events.
- **Prints posters** and **affixes them within 6 months** from the project start in the partners' offices and halls.
- **Prints** and **distributes** flyers (leaflets).
- Participates at least to 1 major event.
- Organizes at least 1 workshop on national/local level.
- Participates at least at 2 major events in the field.
- Produces, by using the model or translate at least 1 press release per event and the press office activities and fill the press clipping afterwards.
- **Contributes to the editorial plan** and to **website and social contents** by presenting news, photos and media material on share them on google drive or by posting news, post, photos on proper applications, channels online and share them with project profiles.
- Creates a page/article/news on the proper website presenting TITLE, description of the project, partners and overall budget and EU funding.
- Contributes to production of 2 articles for journals and magazine publication by giving content information and photo material and by disseminating the product.
- Contributes to production of 2 video infographics by giving content information and photo material and by disseminating the product.







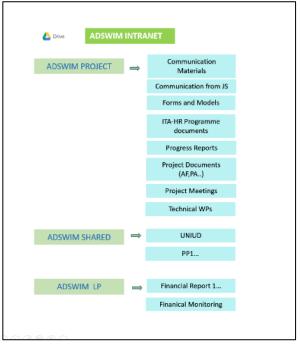
- Contributes to the country VISITOR PROGRAM (5-study visit) that include tailored visit tours for schools (2), citizens (2) and experts (1).
- Sends timely information and reports to Project Communication Manager.

#### AdSWiM Intranet

For our internal communication, we have created the **AdSWiM Intranet** by using Google Drive **Tool** and shared it with partners. It is important that each PP through PM share and upload infos,

materials also for the reporting purposes and project common archive.

A **Google Account** entitles you to 15 GB of free storage space used by Google Drive, Gmail and Google Photos to allow you to archive files, save email attachments and back up photos and videos. With Google DRIVE we can create and collaborate with other people. We can share documents and files, create spreadsheets and work with presentations wherever you are with our Documents, Sheets and Presentations apps. Each modification can be notified to other members. We can scan paper documents with Drive for Android by using mobile phone app: just take a picture of documents like receipts, letters and

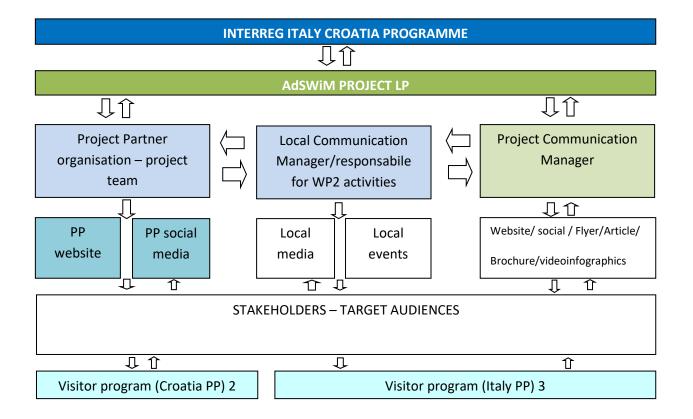


statements and Google Drive will archive them instantly as a PDF. For more than 15 GB, we will need to do the upgrade to Google One. For tutorials on Google DRIVE functions in English <u>click</u> <u>here</u>. For tutorials in Italian <u>click here</u>.

Project Communication manager will be responsible to synchronise all the files between the sharing folders, so that any member of the communication or project team can access them at any time. For information contact <a href="mailto:adswimcommunication@gmail.com">adswimcommunication@gmail.com</a>.



In order to comprehend better the communication activities and the responsibilities of each partner, we defined and created the following FLOW CHART and contacts:



Agnese Persotto (Municipality of Udine) is the Project Communication Manager (PCM).

For communication activities, you can contact:

LetteraB (communication agency)

Patricija and Marco

Phone: +39 3496990658

Mail: adswimcommunication@gmail.com



List of communication managers and contacts: NAME PP	Name and Surname	MAIL	TEL			
LP UNIUD	Sabina Susmel	sabina.susmel@uniud.it	+39 0432 558823			
PP1 MuUD	Agnese Presotto Matteo D'Agostini	agnese.presotto@comune.udine.it matteo.dagostini@comune.udine.it	+390 432 1272456 +39 0432 1272175			
PP2 CAFC	Fiorenza Campion	fiorenza.campion@cafcspa.com	+39 0432 517266			
PP3 OGS	Francesca Petrera	fpetrera@inogs.it	+39 040 2140205			
PP4 UNIVPM	Anna Annibaldi Chiara Principi	a.annibaldi@univpm.it c.principi@univpm.it (Press Office)	+39 071 2204981 +39 071 2203011			
PP5 CNR-IC	Amina Antonacci	amina.antonacci@ic.cnr.it	+39 06 90672617			
PP6MuPE	Elena Casalini	casalini.elena@comune.pescara.it	+39 085 4283391			
PP7 IPHZ	Jelena Ćosić Dukić	jelena.cosic@zjz.t-com.hr	+38523630579			
PP8 IZPLOČE	Martina Zmijarević	martina.zmijarevic@izvor.com.hr	+385 20 414 526			
PP9 VIK SPLIT	Sanja Kljaković	sanja.kljakovic@vik-split.hr	+385 21 546 160			
PP10 METRIS	Daglas Koraca	uprava@centarmetris.hr	+385 52388110			
PP11FEAG	Petra Šimundić	petra.simundic@gradst.hr	+385 21 303 418			



### 8. Evaluation Measures

The implementation of this plan will be monitored and evaluated annually. Project Communication Manager will collect feedback from each local Communication manager, collect planned data, assess the situation, and if needed plan to overcome the challenges and improve the respective activities during the next period. Project Communication Manager will evaluate communication efforts by collecting annual target values for the following indicators:

Indicators	Year 1	Year2	Total from start till project end
Web site articles	5	22	25
/news published			
Organized	1	4	7
dissemination events			
leaflet distributed	0	1200	2500
Media appearances	4	13	20
Published FB posts	10	25	50
FB followers	20	100	150
Published Tweets	20	40	50
Tweeter followers	10	100	120
Brochure printed	0	1200	1200
Videoinphographics	1	1	2
Project information published in PP websites	12	12	24
Visitors presented on visitor programs	0	50	100
Visitors to each	12000	12000	25000
partners web site			
(total reach)			
Workshops realized			
Press released realized	1	4	10



# **Communication Budget**

Each partner covers the communication cost from the budget line **WP2 – Communication Activities** for a total of **232,375.00 euros** and it is split as follows:

NAME PP	WP2 BUDGET in
	euros
LP UNIUD	12,447.50
PP1 MuUD	90,445.00
PP2 CAFC	17,980.00
PP3 OGS	10,447.50
PP4 PUM	10.447.50
PP5 CNR-IC	10.447.50
PP6MuPE	26,580.00
PP7 IPHZ	7,400.00
PP8 IZPLOCE	13,240.00
PP9 SPLIT WSC	11,010.00
PP10 METRIS	6.650,00
PP11FEAG	15.280,00

The breakdown per WP2 total cost of 232,375.00 euros budget regards:

Staff	92,500.00
External expertise and services	93,000.00
Office administration	13,875.00
Travel and accommodation	29,000.00
equipment	4,000.00



# 9. Timeline of the Activities

The Following timeline shows the principal project activities on monthly level on the global project duration. A detailed six-month timeline will be defined with the editorial plan.

ΑCTIVITY	2019									2020														
(responsability)	1	2	3	4	5	6	7	8	9	10	11	12	1	2	3	4	5	6	7	8	9	10	11	12
Strategy and communication plan (PCM)																								
AdSWiM Intranet																								
Editorial plan (PCM, Com team)																								
Media list /Directory (each PP and Com team)																								
Poster print and PP sites affixation (PCM, Each PP)																								
Visual identity graphics (Com Team)																								
Partners webiste project presentation (each PP)																								
Partners webiste articles/news (each PP)																								
AdSWiM Website definition (JS, PCM)																								
ADSWIM Website basic content (PCM)																								
ADSWIM Website articles (Com Team with PP)																								
AdSWiM FB (Com team)																								
AdSWiM Twitter (Com team)																								
AdSWiM LinkedIn (Com team)																								
Flyer/leaflet production (PCOM team)																								
Flyer/leaflet distribution (Each PP)																								
Major Events -KOM, Final (Each PP)																								
Disseminations events (Each PP and PCM )																								
Workshops (Com Team and PP)																								
Vistor Program (Com Team and PP)															1	2		3			4 & 5			
Brochure production (Com team with PP)																								
Brochure distribution (Com team with PP)																								
Articles Magazine production (Com team and PP)																								
Articles Magazine pubblication (Com team and PP)																								
Videoinfographics prodution (Com team and PP)																								
Videoinfographics distribution (Com team and PP)																								
Monitoring and reporting (PCM and each PP)																								

# **THANK YOU!**

# Patricija & Marco

Lettera B sas



# adswimcommunication@gmail.com



**European Regional Development Fund** 

www.italy-croatia.eu/adswim