

D4.2.1 Shared Sustainable Fishery Protocol for SSF



Premise

The Protocol is inspired by a series of preliminary analyses carried out at the Caorle Marinery and is focused on artisanal fishing (See D3.2.2). This has in fact been identified as the type of fishing activity that, for the techniques and the type of boats used, is closer to the concept of sustainable exploitation of renewable resources. In addition to the analyses, this Protocol also takes into consideration social, economic and scientific data concerning artisanal fishermen, the frequency and quantities of the fishery products landed as well as their placement on the market.

The core of the protocol is a series of concrete actions to promote and improve the sustainability of artisanal fishing, aiming to obtain a sustainability label for SSF products. As noted above, the participatory process that led to the identification of these actions should be emphasized.

With regard to three fundamental elements, the protocol is developed as follows:

Law compliance – While respecting the law is a prerequisite, it is a fact that for fishing activities, as in other activities, it is difficult for everyone to verify timely adherence to the legislation, by everybody and at any time. With this in mind, participating fishermen are willing to adopt procedures necessary to ensure that fishing takes place in full compliance with the rules set by the community (see "Checks" section). In particular:

- compliance with regulations on tools, mesh size and allowed fishing periods (as specified in Annex 1 and 2), as well as on-board safety and hygiene standards;
- Selling fishery products to the final consumer directly from the fishing vessel or designated places (e.g. booth, stand) in the harbour/port, alternatively deliver the catches to the dedicated spaces that will be set up as part of the Project. Anyway, these suggestions will be possible only through a collaboration with the local authorities;
- disposal of the nets and tools through appropriate delivery procedures, to be activated in collaboration with the local company responsible for the collection of urban waste¹.

¹ Regarding this point, examples of good practices can be found in the results of the Project DeFishGear http://www.defishgear.net/index.php or in the Guidelines of the Decision IG.24/10 of the 21st Ordinary Meeting of the Contracting Parties to the Convention for the Protection of the Marine Environment and the Coastal Region of the Mediterranean and it's Protocols (Naples, Italy, 2-5 December 2019) https://wedocs.unep.org/bitstream/handle/20.500.11822/31709/19ig24 22 2411 eng.pdf)



Respect of resources and implementation of sustainable techniques – participating fishermen are committed to:

- implement practices aimed at the general improvement of tool selectivity, using, where
 possible, nets with mesh sizes larger than the minimum law size, in order to avoid, as
 much as possible, the capture of under-sized individuals (see Annex 1 for technical
 details);
- use systems that reduce/avoid accidental capture of non-commercial species (such as the alzata / alceta) of trammel nets (see Annex 1 for technical details);
- respect the biological cycles of the different species (see Annex 2 for technical details);
- avoid, as much as possible, the capture of early life history stages of the target species;
- safeguard, with appropriate actions, eggs found attached to the nets (e.g. cephalopods eggs), to improve the chances of hatching (for instance, moving them into dedicated structures to be gathered into protected places²);
- free all specimens under size or belonging to non-commercial species whenever possible, thus improving their chances of survival;
- if possible, take alternative activities (related to tourism) aimed at supplementing income, with the aim of reducing fishing effort and therefore pressure on exploited resources.

Commitment to reduction: the participating fishermen are committed to reduce CO₂ emissions (as individuals or as a group), in particular:

- undergo consumption monitoring, by collecting data aimed at calculating specific indicators;
- activate procedures to reduce fuel consumption, like for example the upgrade of boat engine to more efficient models (accessing to dedicated funding that currently exist within EU), or by preferring fishing areas closer to the port of afference.

Advertising: participating fishermen commit to:

join the promotional initiatives that will be prepared from time to time to raise consumer awareness in relation to the sustainability path undertaken; In particular, as part of the Adri.SmArtFish Project, they are committed to contributing to the realization of the "Fisherman's Village" provided by Activity 4.3, and to participate, in coordination with

² An example of these practices has been set up within the marine oasis of the Caorle tegnue.



project partners, in the initiatives of Consumer awareness provided in the communication plan³;

- use all alternative activities as a vehicle for disseminating the protocol and its social and environmental importance;
- promote the protocol with their own business.

Application range

The artisanal fishing protocol is aimed at SSF operators who carry out their activities with passive gears or other allowed harvesting techniques (such as hand collection). We are turning to those fishermen who voluntarily want to reduce their impact on the environment and resources.

Subscription to the protocol is free and voluntary. For this reason, in its initial phase, it does not require compliance with quantitative limits but calls for the application of certain technological standards and selection of the catches.

Application

Subscription to the protocol consists of several stages, all of which are fully voluntary. In particular, the protocol application procedure consists of a fisheries management plan that gradually, but strictly, will lead to the implementation of the previously outlined guidelines.

The steps that allow the application of the protocol are, in summary, the following:

- initial analysis of the applicant's activity and equipment that directly and indirectly affect the marine-coastal environment, in particular the sustainability of the production process (fish product capture);
- evaluation of a personalised programme to improve SSF performance, aimed at respecting ecological processes as well as the quality of the fish product;
- implementation of a management system aimed at achieving the objectives of improving the fishing process (in terms of environmental compatibility and safety of fished products)

³ Regarding this point, a synergy can be created, for the Croatian side, with the project "Riba Hrvatske – Jedi što vrijedi" (eng. "Fish of Croatia – Eat what is worth" www.ribahrvatske.hr) in terms of promotion of fishery products landed by small-scale fishermen. The primary purpose of that project is the promotion and increase in consumption of fishery products as well as raising awareness of consumers about the high nutritional value of fishery products and about the importance of sustainability of fisheries in Croatia.



defined in the above-mentioned programme;

- verification of operation and effectiveness;
- activation of appropriate communication campaigns aimed at informing consumers and involving potential stakeholders.

Protocol checks

The protocol is verified on three separate levels:

- self- verification;
- spot checks;
- certification.

Self-verification

Since it is a voluntary-accession protocol, the first level that ensures its application is to be found in the good faith of the operators themselves, who, by adhering to the protocol, are committed to complying with its principles in accordance with the lines identified at the previous steps and the detailed technical provisions in the attachments.

For the same principle, it will be the community of participating fishermen to ensure, through peer-to-peer control, that every single operator involved respects the protocol.

Spot controls

As part of the Adri.SmArtFish Project, an association of SSF operators will be set up. The association will require the subscription of the present protocol by the associates. In order to ensure its implementation, the association will implement a plan of spot checks aimed at verifying, in the dock and on board, the compliance with the parameters specified in attachments. In particular, it will be necessary to check:

- Mesh size respect for the minimum mesh recommended in Annex 1 (mesh size is the longest distance between two opposite knots in the same mesh when fully extended, in wet condition). The dimensions should be detected by measuring at least n. 10 continuous meshes and calculating the average length.
- Minimum conservation reference size (MCRS) respecting the minimum sizes



recommended in Annex 2. The minimum legal sizes proposed in the Annex 2 derives from the MCRS proposed by the EU. When these were not available for a certain species, minimum legal sizes derive from the Italian normative framework. The test should be carried out on a sample of at least n. 50 individuals for each species captured (when available), that should all result above MCRS.

Certification

To further guarantee the application of the protocol, the association will be able to contact a third-party certification body that takes care to certify compliance with the protocol through a standardized procedure and the production of periodic reports.



Annex 1 - Gears

Selectivity

Comparison between the minimum mesh of the nets, which is the smallest size capture, and suggested mesh to be used in the tools of the protocol enforcer. At present, Croatia and Italy have different legal minimum mesh sizes:

Croatia	Net	Target specie	Minimum size	Suggested measure
	Trammel	Cuttlefish	32	35
	Trammel	Common Sole	40	42
	Gillnet	Common Sole	40	42-45
	Gillnet	Gilt-headed Seabream		40-45

	Net	Target specie	Target specie Minimum size S	
Italy	Trammel	Cuttlefish	32	35
	Gillnet	Smooth-hound	40	50-80
	Trammel	Common Sole	28	32
	Gillnet	Common Sole	32	38-45
	Gillnet	Gilt-headed Seabream	35	40-45

Equipment


Trammel / Gillnet

With this type of fishing tool, the fish gets caught between the nets. These can be mainly of two types: trammel (consisting of three net panels: the interior, with the smallest mesh, the outers with wider mesh) or single-mesh gillnet (consisting of a single net panel).

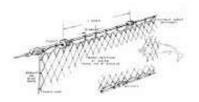
These nets are laid on the bottom and held vertically via floats.

The trammel for cuttlefish can mount a piece of net made of thick threads, with variable mesh size (20-40 mm) and a height of 20 to 40 cm. This net panel is fixed between the lead line (i.e. the part of the network in contact with the bottom) and the trammel and it is used to raise the net by about 30 cm from the bottom.









Trammel net

Trammel net for cuttlefish

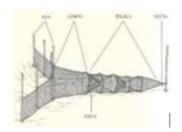
Gillnet

Traps

The traps are dedicated to the capture of fish, crustaceans or shellfish, and have the form of cages or containers. They are made in various materials, but commonly nylon or iron nets and plastic structures are used and have one or more openings. They are usually placed on the bottom, with or without bait, in rows and connected with ropes.

Fyke net


Fyke nets are normally used in shallow areas. They are cylindrical or conical in shape and are mounted on rings or other rigid structures, completely covered with net and can be complemented by wings or guides that direct the fish towards the opening of the bag.



Fyke net



Trap for snails



Fyke net for cuttlefish



Annex 2. Minimum legal and voluntary size (all measures expressed in cm) inspired by the Italian Normative framework

Fish	Legal size	Average size at first maturity	Net	Spawning period	Fishing ground
Anguilla anguilla	25	45 - 65	Fyke net	Autumn	Lagoon
Chelon sp. pl.	20	20 - 30	Gillnet	Depends on species	Lagoon
Sciaena umbra	20	20 - 30	Gillnet	May - July	Sea
Chelidonichthys lucernus	20	22 - 25	Gillnet	Winter	Sea
Lithognathus mormyrus	20	19 (13-19)	Gillnet	Summer	Sea
Umbrina cirrosa	25	20 - 30	Gillnet	May - August	Sea
Sparus aurata	20	20 (M) - 30 (F)	Gillnet	October - December	Sea
Mustelus mustelus		60 - 100	Trammel, trawling	Spring	Sea
Platichthys flesus	15	11 - 17	Gillnet, fyke net	Spring	Lagoon
Scophthalmus rhombus	20	25 - 38	Trammel, trawling	Winter	Sea
Psetta maxima	25	31 - 40	Trammel, trawling	Winter - Spring	Sea
Diplodus sp. pl.	18 - 23	10 - 20	Gillnet	Summer - Autumn	Sea
Solea solea	20	14 - 25	Trammel, trawling	Winter	Sea
Dicentrarchus labrax	25	20 - 32	Trammel, Gillnet	Autumn-Winter	Sea - Lagoon
Molluscs					
Sepia officinalis	100 g	9 - 13	Trammel, fyke net	Winter - Spring	Sea
Nassarius mutabilis	2	Always	Traps	Spring	Sea
Crustaceans					
Homarus gammarus	30	5 - 8 years	Others	March - June	Sea
Squilla mantis			Traps	Spring	Sea
Maja squinado	12	15	Others	Spring	Sea