

# D3.1.2. MAP OF EXCELLENCE AT THE CROSS-BORDER LEVEL

InnovaMare project Blue technology - Developing innovative technologies for sustainability of Adriatic Sea

WP3 - Enhancement of framework conditions by development of innovation ecosystem

(30.06.2023)

www.italy-croatia.eu/acronym



**Project References** 

#### Call for proposal 2019 Strategic – InnovaMare

Project number: 10248782

**Work package**: WP3 Enhancement of framework conditions by development of innovation ecosystem

Activity title: A1 Mapping of relevant stakeholders in underwater robotics and sensors Deliverable title: D3.1.2. Map of excellence at cross-border level

**Expected date**: 30.6.2023.

**Deliverable description**: As a main document to understand what stakeholders are offering in technology, services and people as well as what are their main needs for partner search, RDI projects development, internationalization and financing. the map consists of relevant stakeholders from quadruple helix approach, services, best practices, projects regarding monitoring, surveillance sector, robotics, and sensors as technology. All partners will work on development of map of excellence.

Partner responsible for the deliverable: University of Trieste Dissemination level: CO - Confidential Status: Final Version: V1 Date: 30.6.2023.



## **1. INTRODUCTION**

This report contains the last version of the Map of Excellence at the cross-border level produce for the project INNOVAMARE. The document supplements and updates the previous versions of the Map of Excellence. Since this is the last version of the map, we have done an update of the situation for the period from the 1st of January, 2022 to the 30th of June 2023.

The updates implemented in this report concern mainly section 4 (Methodology used and different phases) and section 5 (Results from the data collection). Compared to the previous report, these sections have been significantly improved with additional data collected during the above-mentioned period. The implementations mainly concern the number and typology of the organizations in our sample (from 169 to 346). This number is doubled due to the continuous expansion of the InnovaMare project. In the last period, the attention was focused on the project's expansion in new areas (Montenegro, North Macedonia, Greece) for a future capitalization of InnovaMare. As a result, the other dimensions have only been marginally updated: the key project section (from 99 to 102), the key individual section (from 106 to 107), key platform section (remained 19), and lastly the key resources section (remained 115). In the future, new updates are also expected on the other dimensions.

For the sake of completeness, all the report's sections have been slightly modified with the new information collected.

#### 2. AIM- MAP OF EXCELLENCE AT THE CROSS-BORDER LEVEL

The aim of the InnovaMare project is to enhance the framework conditions on cross-border level by jointly developing and implementing strategical and operational level capacities that consist of mix

European Regional Development Fund

University of Trieste Prof. Guido Bortoluzzi

Piazzale Europa, 1, 34127 Trieste (TS), Italy



of policy instruments and innovation players as a frame for development of innovative technologies for sustainability of the Adriatic Sea. In this project, the overall aim of WP3 had been to research and analyse policy instruments in overall framework conditions as well as **key innovation players** on cross border level and thru policy dialogues define best mix of policy instruments together with innovation players for development of innovation ecosystem in underwater robotics and sensors and in this way enhance framework conditions for innovation.

The first objective had been to research and analyse all relevant stakeholders together with their capacities (human, technological, projects, equipment), to create a map of excellence. For this aim the first activity had aimed at identification and mapping of the main stakeholders – based on the quadruple helix approach – which can be included into the underwater robotics and sensors sector. Further, each identified stakeholder will be described based on specific organizational and technological capacities and previous experience in the field, with particular attention concerning marine and maritime robotics and sensors activities. Stakeholders will be considered both taking into account the geographical areas of the projects.

#### **3. THEORETICAL FRAMEWORK**

Quadruple Helix model of innovation (Carayannis & Campbell 2009) is the main theoretical framework used for activity WP3.1. This model has added a fourth helix to the original "Triple Helix" model of innovation (Etzkowitz and Leydesdorff 2000) which refers to interactions among academia/universities, industry, and state/government that can shape the innovation ecosystem. Instead, Quadruple Helix has added the fourth dimension of "society/public" to the original model. Cooperation and collaboration among the various actors are at the core of this model.

In order to use this framework, it is important to gain an understanding of relevant terminology that is at the core of data collection.

European Regional Development Fund

University of Trieste Prof. Guido Bortoluzzi

Piazzale Europa, 1, 34127 Trieste (TS), Italy



- Stakeholders: the aim of this activity had been to map the relevant stakeholders. They are defined as companies, private and public institutions, policy makers, service providers (i.e. KIBS), citizens and NGOs, support bodies, clusters and associations, etc. which have scientific, public, business-related interests in the sector of underwater robotics and sensors and sea pollution activities
- **Snowballing:** a sampling technique that allows to reach new contacts based of the information and data provided by previous contacts

#### 4. METHODOLOGY USED AND DIFFERENT PHASES

The data gathering needed for the mapping of the stakeholders has been based on the snowball sampling technique (Goodman, 1961). For this aim, the data collection had been divided into two phases. In the first phase University of Trieste – PP2 (UNITS) also supported by Regional Union of the Chambers of Commerce of Veneto Region - PP1 (UCV) had asked the project partners to conducts a desk research in order to provide the contact information of their relevant public and private stakeholders (suppliers, clients, research partners, policy makers, etc.) in the sectors of underwater robotics and sensors by inserting such data in the Monday platform.

The information to be gathered was categorized as following:

**General information on the organization**: scientific research, private sector and public sector; **Key projects**: research projects and projects involving the society;

**Key individuals:** key persons working in the sector;

**Key platforms:** list of the platforms such as crowdsourcing; crowdfunding; open innovation platforms, online community that has been used for co-development;

#### Key resources: these resources were categorized in 5 sections:

- *infrastructures* (R&D labs; testing labs; Fablabs; etc.)
- technologies (laser cutter; 3D metal printer; lidar technologies; etc.)

European Regional Development Fund

University of Trieste Prof. Guido Bortoluzzi

Piazzale Europa, 1, 34127 Trieste (TS), Italy



- *intellectual property rights* (patents; trademarks, etc.)
- know-how
- equipment

**Key partners:** other relevant organizations that are active in the sector of underwater robotics and sensors (following the snow-ball methodology) as they have come up during the interview.

In the second step, University of Trieste and Croatian Chamber of Economy had indicated to each partner the name of the stakeholders they should collect relevant data (conducting interviews) to complete the data gathering in the Monday platform and the names and contacts of further relevant stakeholders to be added into the Monday platform. The aim of this activity had been to gather more in depth data through in depth interviews. This phase has also contributed to the snowball method employed in this activity.

By the 30<sup>th</sup> of June 2023, information regarding 346 stakeholders was collected and this number is distributed with 249 organizations from Croatia and 97 from Italy. Of these organization 37 had been deeply interviewed including 11 in Croatia and 26 in Italy. The **snowball method** applied in this activity has required an **update** of the situation every 6 months/12 months until the end of the project, as we have done in this report for the final period from the 1<sup>st</sup> of January, 2022 to the 30<sup>th</sup> of June 2023.

At the end of these two phases information regarding a total number of 346 organizations were collected with the overall situation as following:

European Regional Development Fund

University of Trieste Prof. Guido Bortoluzzi





#### Table 1- Number of organizations by country

		Number of organizations
Constant	Ν	249
Croatia	%	72%
T/ 1	Ν	97
Italy	%	28%

The percentage for countries refers to the distribution of the variable between the countries.

The snowball method helped with adding new organizations to those found in the desk research. Having used the snow ball method also had contributed with finding relevant projects, individuals and platforms. Table 2 illustrates the overall situation at the end of the data collection.

#### Table 2- Total collected data

	Total
Organizations	346
Projects	102
Resources	115
Individuals	107
Platforms	19

By the 30<sup>th</sup> of June 2023, information regarding 346 stakeholders was collected and from these organizations, we collected further information about 102 relevant projects, 107 individuals active in these sectors, 115 key resources and 19 platforms.

European Regional Development Fund

University of Trieste Prof. Guido Bortoluzzi





## 5. RESULTS FROM THE DATA COLLECTION

#### 5.1. Characteristics of the organizations:

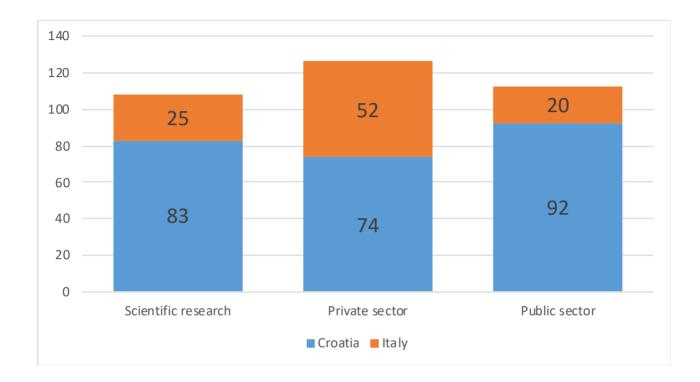
The data collection had been devoted to gathering data on the organizations active in the field of sector of underwater robotics and sensors. The gathered data had been related to their type (public sector, private sector and research centres). In addition to the descriptive data, private firms were particularly asked to identify their position in the value chain, blue economy sectors, Marine Strategy Framework Directive's 11 descriptors and their NACE code. In the following section the descriptive data will be presented.

European Regional Development Fund

University of Trieste Prof. Guido Bortoluzzi







## A. Organizations by type and country (total 346)

		Croatia	Italy	Total
Scientific	Ν	83	25	108
research	%	77%	23%	31%
Private	Ν	74	52	126
sector	%	59%	41%	37%
Public	Ν	92	20	112
sector	%	82%	18%	32%

The percentage for countries refers to the distribution of the variable between the countries. The percentage for the total refers to the distribution of the variable across the type of organizations.

Our data sample is dominated by the private sector (37% of the overall data). While scientific research sector and public sector are rather evenly distributed (32% Public sector and 31% Scientific Research). With public sector playing a significant role in Croatia (82%) as in comparison to Italy (18%).

European Regional Development Fund

University of Trieste Prof. Guido Bortoluzzi

Piazzale Europa, 1, 34127 Trieste (TS), Italy 

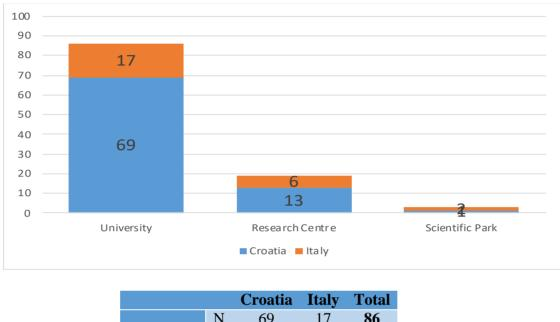
 Constraint
 Telephone number 040 5583130

 Image: Constraint
 email@guido.bortoluzzi@deams.units.it

 Image: Constraint
 email@pec deams@pec.units.it

 Image: Constraint
 www.italy-croatia.eu/acronym





## **B.** Scientific research by type and country (total 108)

		Croatia	Italy	Total
TT	Ν	69	17	86
University	%	80%	20%	80%
Research	Ν	13	6	19
centre	%	68%	32%	18%
Scientific	Ν	1	2	3
Park	%	33%	67%	3%

The percentage for countries refers to the distribution of the variable between the countries. The percentage for the total refers to the distribution of the variable across the type of organizations.

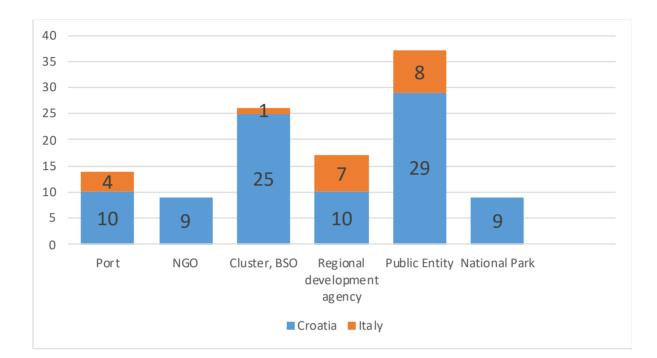
The results show that in the scientific sector, universities (80%) are the main active actor both for Croatia and also Italy. Among the category are also included "laboratories within universities" (35 out of 86). However scientific parks do not play a crucial role in both countries with only one organization from each.

European Regional Development Fund

University of Trieste Prof. Guido Bortoluzzi

Piazzale Europa, 1, 34127 Trieste (TS), Italy





# C. Public sector by type and country (total: 112)

		Croatia	Italy	Total
Port	Ν	10	4	14
	%	71%	29%	13%
NCO	Ν	9	0	9
NGO	%	100%	0%	8%
Cluster, BSO	Ν	25	1	26
	%	96%	4%	23%
<b>Regional develop.</b>	Ν	10	7	17
Agency	%	59%	41%	15%
Datilia antita	Ν	29	8	37
Public entity	%	78%	22%	33%
National	Ν	9	0	9
Park	%	100%	0%	8%

The percentage for countries refers to the distribution of the variable between the countries. The percentage for the total refers to the distribution of the variable across the type of organizations.

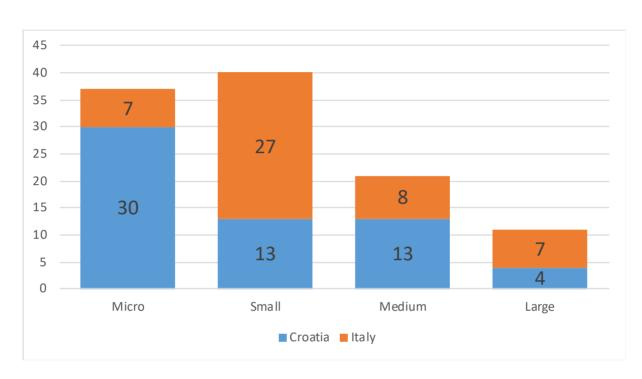
European Regional Development Fund

University of Trieste Prof. Guido Bortoluzzi





In the public sector, there are different categories of institutions. Public entities play a crucial role (33%). However, we can observe the role of NGOs, National Parks, and Cluster-BSO in Croatia.



## D. Private sector by size and country (total 126)

		Croatia	Italy	Total
Minne	Ν	30	7	37
Micro	%	81%	19%	29%
Gmall	Ν	13	27	40
Small	%	33%	69%	32%
Medium	Ν	13	8	21
	%	62%	38%	17%
Lange	Ν	4	7	11
Large	%	36%	64%	9%
Missing	Ν	14	3	17
Missing	%	82%	18%	13%

The percentage for countries refers to the distribution of the variable between the countries. The percentage for the total refers to the distribution of the variable across the size of organizations.

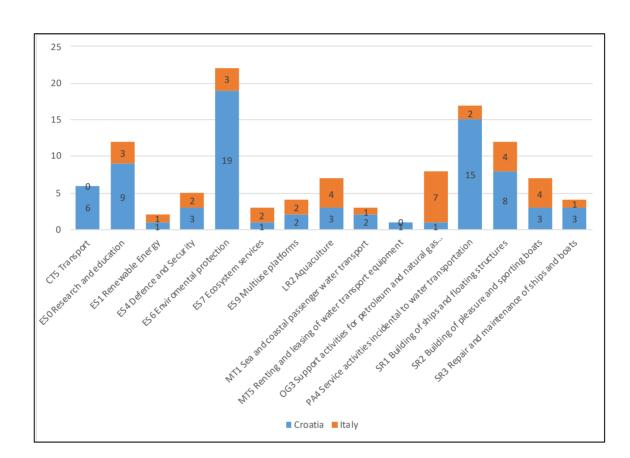
European Regional Development Fund

University of Trieste Prof. Guido Bortoluzzi





When it comes to the size of firms, micro and small firms (61% overall) are the main firms active in the sector. We do not see a clear distinction among the countries in terms of the size of the firms present in our sample.



#### E. Private sector by blue economy and country (total: 62 answers)

		Croatia	Italy	Total
CT5	Ν	6	0	6
Transport	%	100%	0%	10%
ES0 Research	Ν	9	3	12
and education	%	75%	25%	19%
	Ν	1	1	2

European Regional Development Fund

University of Trieste Prof. Guido Bortoluzzi

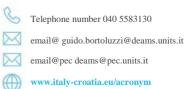




ES1				
Renewable	%	50%	50%	3%
Energy	, -	/ -	/ -	0,0
ES4 Defence	Ν	3	2	5
and Security	%	60%	40%	8%
ES6	Ν	19	3	22
Environmental	0/	0.60/	1.40/	<b>35</b> 0 (
protection	%	86%	14%	35%
ES7	Ν	1	2	3
Ecosystem	0/	33%	67%	50/
services	%	33%	6/%	5%
ES9 Multiuse	Ν	2	2	4
platforms	%	50%	50%	6%
LR2	Ν	3	4	7
Aquaculture	%	43%	57%	11%
MT1 Sea and	Ν	2	1	3
coastal				
passenger	%	67%	33%	5%
water	70	0770	3370	570
transport				
MT5 Renting	Ν	1	0	1
and leasing of				
water	%	100%	0%	2%
transport	70	10070	070	2/0
equipment				
OG3 Support	Ν	1	7	8
activities for				
petroleum and	%	13%	88%	13%
natural gas	/0	1070	0070	10 / 0
extraction			_	
PA4 Service	Ν	15	2	17
activities				
incidental to	%	88%	12%	27%
water				/0
transportation				
		C		
SR1 Building of ships and	N %	8 67%	4 33%	12 19%

European Regional Development Fund

**University of Trieste** Prof. Guido Bortoluzzi





floating structures				
SR2 Building	Ν	3	4	7
of pleasure and sporting boats	%	43%	57%	11%
SR3 Repair	Ν	3	1	4
and maintenance of ships and boats	%	75%	25%	6%

The percentage for countries refers to the distribution of the variable between the countries. The percentage of the total is calculated based on the number of firms that have answered to the question.

\*Others: CT5 Transport; ES0 Research and education; LR3 Processing and preserving of fish; MT1 Sea and coastal passenger water transport; MT5 Renting and leasing of water transport equipment.

Of the total of 126 firms in our private sector sample, 62 had answered to this question (40 firms from Croatia and 22 firms from Italy). However, as some had stated more than one answer, the number of answers is higher than the total number of firms.

According to the blue economy sector categorization, "ES6 Environmental protection" is an important sector for Croatia (19 firms) followed by "PA4 Service activities incidental to water transportation" (15 firms) and "ES0 Research and education" (9 firms). However, for the Italian firms we can see the importance of "OG3 Support activities for petroleum and natural gas extraction" (7 firms).

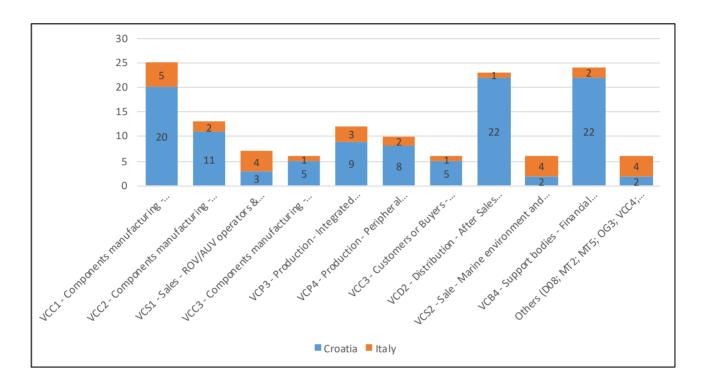
European Regional Development Fund

University of Trieste Prof. Guido Bortoluzzi





#### F. Private sector by value chain position and country (total: 95 answers)



		Croatia	Italy	Total
<b>VCC1 -</b>	Ν	20	5	25
Components manufacturing - SW Components	%	80%	20%	20%
VCC2 -	Ν	11	2	13
Components manufacturing - HW Components	%	85%	15%	10%
VCS1 - Sales -	Ν	3	4	7
ROV/AUV operators & Survey Firms	%	43%	57%	6%
<b>VCC3</b> -	Ν	5	1	6
Components	%	83%	17%	5%

European Regional Development Fund

University of Trieste Prof. Guido Bortoluzzi





manufacturing				
- ROV/AUV				
<b>Components &amp;</b>				
Tooling				
<b>VCP3 -</b>	Ν	9	3	12
<b>Production -</b>				
Integrated	%	75%	25%	10%
systems	70	1070	2070	1070
manufacturing				
<b>VCP4</b> -	Ν	8	2	10
<b>Production</b> -				
Peripheral	%	80%	20%	25%
services and	70	0070	2070	2070
logistics				
VCC3 -	Ν	5	1	6
<b>Customers or</b>				
<b>Buyers</b> -				
Offshore	%	83%	17%	5%
Energy &				
Installations				
VCD2 -	Ν	22	1	23
<b>Distribution -</b>				
After Sales				
Customer	%	96%	4%	18%
Support &	/0	2070	170	1070
Technical				
Training				-
VCS2 - Sale -	Ν	2	4	6
Marine				
environment	%	33%	67%	5%
and depollution				
<b>VCB4</b> -	Ν	22	2	24
Support bodies		0.001	0.04	100/
- Financial	%	92%	8%	19%
Networks				-
Others*	N	2	4	6
Other 5	%	33%	67%	5%

The percentage for countries refers to the distribution of the variable between the countries. The percentage of the total is calculated based on the number of firms that have answered to the question.

European Regional Development Fund

University of Trieste Prof. Guido Bortoluzzi





\* Others: D08 Contaminants; MT2 Sea and coastal freight water transport; MT5 Renting and leasing of water transport equipment; OG3 Support activities for petroleum and natural gas extraction; VCC4 - Customers or Buyers - Fisheries and Aquaculture; VCD1 - Distribution - Marketing & Distribution.

Of the total of 126 firms in our private sector sample, 95 had answered to this question (73 firms from Croatia and 22 firms from Italy). However, as some had stated more than one answer, the number of answers is higher than the total number of firms.


When it comes to the value chain position the Croatian firms are mainly positioned in: "VCB4 -Support bodies - Financial Networks" (22 firms), "VCD2 - Distribution - After Sales Customer Support & Technical Training" (22 firms), "VCC1 - Components manufacturing - SW Components (20 firms) and "VCC2 - Components manufacturing - HW Components" (11 firms). While the Italian firms are positioned in: "VCC1 - Components manufacturing - SW Components" (5 firms), "VCS1 - Sales - ROV/AUV operators & Survey Firms" (4 firms) and "VCS2 - Sale - Marine environment and depollution" (4 firms).

		Croatia	Italy	Total
71.1 Architectural and	N	9	1	10
engineering activities and related technical consultancy	%	90%	10%	22%
62.0 Computer programming,	Ν	4	3	7
consultancy and related activities	%	57%	43%	16%
27.9 Manufacture of other	Ν	3		3
electrical equipment	%	100%	0%	7%
71.2 Technical testing and	Ν	1	1	2
analysis	%	50%	50%	4%
26.5 Manufacture of	Ν	1	1	2
instruments and appliances for	%	50%	50%	4%

#### G. Private sector by NACE and country (total: 45 answers)

European Regional Development Fund

University of Trieste Prof. Guido Bortoluzzi





measuring, testing and				
navigation; watches and clocks				
04*	Ν	10	8	18
Others*	%	56%	44%	40%

The percentage for countries refers to the distribution of the variable between the countries. The percentage of the total is calculated based on the number of firms that have answered to the question.

\*Others: 3.1. Fishing; 3.2. Aquaculture; 9.1 Support activities for petroleum and natural gas extraction; 25.1 Manufacture of structural metal products; 26.1 Manufacture of electronic components and boards 28.9 Manufacture of other special-purpose machinery; 30.1 Building of ships and boats; 33.1 Repair of fabricated metal products, machinery and equipment; 33.2 Installation of industrial machinery and equipment; 38.1 Waste collection; 39.0 Remediation activities and other waste management services; 41.2 Construction of residential and non-residential buildings; 43.9 Other specialised construction activities; 46.1 Wholesale on a fee or contract basis; 46.9 Non-specialised wholesale trade; 50.0 Water transport; 61.9 Other telecommunications activities; 72.1 Research and experimental development on natural sciences and engineering; 74.9 Other professional, scientific and technical activities n.e.c..

Of the total of 126 firms in our private sector sample, 45 had answered to this question (29 firms from Croatia and 16 firms from Italy). However, as some had stated more than one answer, the number of answers is higher than the total number of firms.

The NACE codes show that the Croatian firms are active in: "71.1 Architectural and engineering activities and related technical consultancy" (9 firms). However, both for Italian and Croatian firms we can see that they are active in a wide variety of sectors when it comes to the NACE classification.

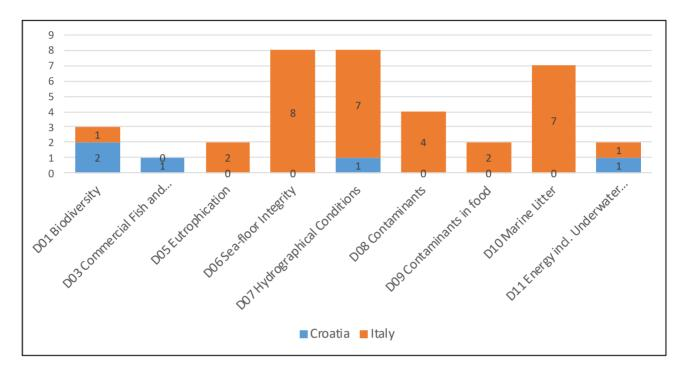
European Regional Development Fund

University of Trieste Prof. Guido Bortoluzzi





H. Private sector by Marine Strategy Framework Directive's 11 descriptors and country (total: 30 answers)



		Croatia	Italy	Total
<b>D01</b>	Ν	2	1	3
Biodiversity	%	67%	33%	10%
D03	Ν	1	0	1
Commercial				
Fish and	%	100%	0%	3%
shellfish				
D05	Ν	0	2	2
Eutrophication	%	0%	100%	7%
D06 Sea-floor	Ν	0	8	9
Integrity	%	0%	89%	30%
<b>D07</b>	Ν	1	7	8
Hydrographical	%	13%	88%	27%
Conditions	70	1370	0070	2170
D08	Ν	0	4	4
Contaminants	%	0%	100%	13%

European Regional Development Fund

University of Trieste Prof. Guido Bortoluzzi





<b>D09</b>	Ν	0	2	2
Contaminants in food	%	0%	100%	7%
D10 Marine	Ν	0	7	8
Litter	%	0%	88%	27%
D11 Energy	Ν	1	1	2
incl. Underwater Noise	%	50%	50%	7%

The percentage for countries refers to the distribution of the variable between the countries. The percentage of the total is calculated based on the number of firms that have answered to the question.

Of the total of 126 organizations in our private sector sample, 30 had answered to this question (5 from Croatia and 15 from Italy). However, as some had stated more than one answer, the number of answers is higher than the total number of firms.

The MSFD categorization shows that private organizations are mainly related to the "D06 Sea-floor Integrity" (30%) followed by "D07 Hydrographical Conditions" (27%) and "D10 Marine Litter" (27%).

European Regional Development Fund

University of Trieste Prof. Guido Bortoluzzi





# I. Key Activities.

Only firms that were interviewed have answered to these questions. The key activities were stated as following:

- Geophysics; Habitat mapping; Water quality; Bathymetry; Autonomous Surface Vehicles (ASVs) (Autonomous underwater vehicles (AUVs) is more adapt for underwater);
- Service management and execution for the prevention, control and restraint of water pollution;
- Studies made for the assessment of the environmental impact coming from maritime activities or industrial sites along coastal areas or open sea;
- Sampling and monitoring of waters;
- Management and fulfilment of the pollution;
- Designing building and preparation of maritime crafts used for the prevention of pollution in the cleaning up of maritime and inland waters;
- Underwater robotic systems development and production;
- Underwater sensors development and production- ultrasonic and eddy current sensors remote control software for underwater robotic systems;
- Underwater non-destructive testing and inspection services (ultrasonic, eddy-current, visual);
- Underwater repair systems;
- Radar sensors research;
- Development, and production electronics, phase array antennas, embedded software and signal processing software;
- Monitoring of fish fauna in transitional environments or in shallow waters;
- Monitoring of general biotic or abiotic parameters in coastal marine environments and transitional waters;
- Management of harmful and allochthonous wildlife, both freshwater and transitional marine waters, terrestrial including poultry (avicolo);

European Regional Development Fund

University of Trieste Prof. Guido Bortoluzzi

Piazzale Europa, 1, 34127 Trieste (TS), Italy



- Problem management and resource management related to fishing areas (both traditional fishing in the lagoon area and small-scale coastal fishing);
- Service and research project development (i.e., They have just closed a European project MARGNET of which they were partners. They worked on the assessment and removal of the presence of marine plastic waste in the upper Adriatic area).
- Scientific research in the field of underwater sensors. Production of software for IoT and development of advanced methods for cooperative control of a fleet of AMVs and of their support vessel;
- Production of software and hardware components to be implemented in underwater robots and sensors;
- Advanced users of underwater robots for naval and offshore infrastructure inspection (e.g. structural integrity) and underwater robotics system integrators Engineering procurement and construction contractors operating in the energy segment and specialized offshore Multidisciplinary structural engineering, Naval engineering (e.g. ferry boats, anchor handling vessels, harbour platforms) Super yachts construction and sales

European Regional Development Fund

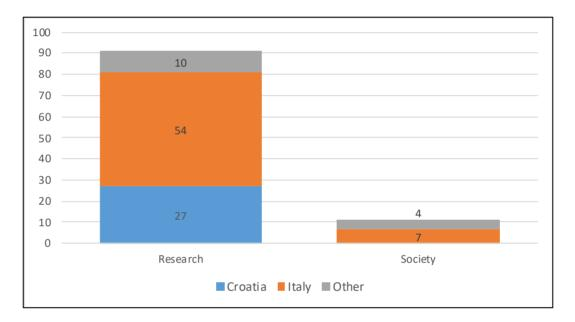
University of Trieste Prof. Guido Bortoluzzi





# 5.2. Projects:

Identification of the main projects (in the past 5 years) related to the sector, had been a main part of the data collection but during the desk research and also followed up by interviews. The projects had included both "research" projects or projects that involves the society (NGOs, citizens, students...). In the following analysis, projects are analysed by the country of lead partner.



## J. Projects by type and country of Lead Partner (LP) (total projects: 102)

		Croatia	Italy	Other*	Total
Desservel	N	27	54	10	91
Research	%	30%	59%	11%	89%
Q	Ν	0	7	4	11
Society	%	0%	64%	36%	11%

The percentage for countries refers to the distribution of the variable between the countries. The percentage of the total is calculated based on the total number of projects.

\*Other countries as the lead partner included: Belgium, Germany, Greece, Israel, Netherland, Norway; Portugal, UK.

Identified projects had been mainly research projects (89%). In this regard Italians have been involved in 54 projects (59%) as the lead partner.

European Regional Development Fund

University of Trieste Prof. Guido Bortoluzzi

Piazzale Europa, 1, 34127 Trieste (TS), Italy Telephone number 040 5583130 email@ guido.bortoluzzi@deams.units.it email@pec deams@pec.units.it

www.italy-croatia.eu/acronym



The gathered data also show that the main lead partners had been: CNR – ISMAR (5 projects); DIV Group (5 projects); Inetec Ltd. (4 projects); Proambiente S.c.r.l. (4 projects); ISPRA (2 projects); G-NOUS (2 projects), Seastema SpA (2 projects) and Byte Lab Group Ltd. (2 projects).

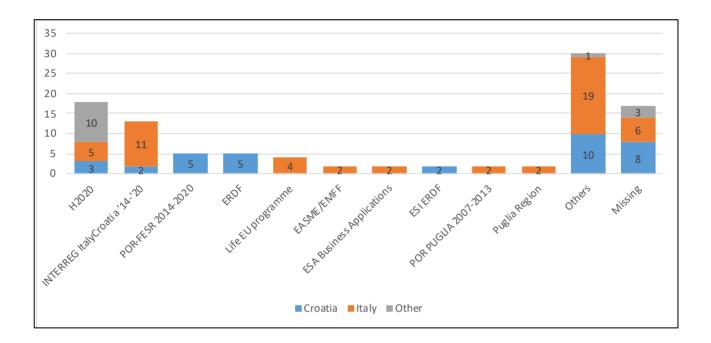
European Regional Development Fund

University of Trieste Prof. Guido Bortoluzzi





## K. Funding programme and country of LP (total projects: 102)



		Croatia	Italy	Other	Total
H2020	Ν	3	5	10	18
	%	17%	28%	56%	18%
INTERREG - Italy Croatia 2014-2020	Ν	2	11	0	13
	%	15%	85%	0%	13%
POR-FESR 2014-2020	Ν	5	0	0	5
	%	100%	0%	0%	5%
European regional development	Ν	5	0	0	5
fund(ERDF)	%	100%	0%	0%	5%
Life EU programme	Ν	0	4	0	4
	%	0%	100%	0%	4%
EASME/EMFF	Ν	0	2	0	2
	%	0%	100%	0%	2%

European Regional Development Fund

University of Trieste Prof. Guido Bortoluzzi

Piazzale Europa, 1, 34127 Trieste (TS), Italy Control Contro

email@pec deams@pec.units.it

www.italy-croatia.eu/acronym



ESA Business Applications	Ν	0	2	0	2
	%	0%	100%	0%	2%
	Ν	2	0	0	2

European Regional Development Fund

**University of Trieste** Prof. Guido Bortoluzzi





ESI European Regional Development Fund	%	100%	0%	0%	2%
POR PUGLIA 2007-2013	Ν	0	2	0	2
	%	0%	100%	0%	2%
Puglia Region	Ν	0	2	0	2
	%	0%	100%	0%	2%
Others	Ν	10	19	1	30
	%	33%	67%	4%	29%
Missing	Ν	8	6	3	17
	%	47%	35%	18%	17%

The percentage for countries refers to the distribution of the variable between the countries. The percentage for the total refers to the distribution of the variable across the funding programme.

\*Others: Adrion; Regional Technological Clusters 2014; Private source; IPA II; PON PNR 2015-2020 – BLUE GROWTH; INTERREG - Italy Croatia 2018-2021; Ministry of the Environment and Protection of Land and Sea; ROP-ERDF 2014-2020; PRIN 2017 MIUR; Regional Project Veneto Region; National Defense Ministry; ISPRA internal funding; Interregional Superintendent for Public Works.

The main funding programmes for the projects had been the H2020 followed by INTERREG - Italy Croatia. However, for the Italian projects we can also see the role of local funds.

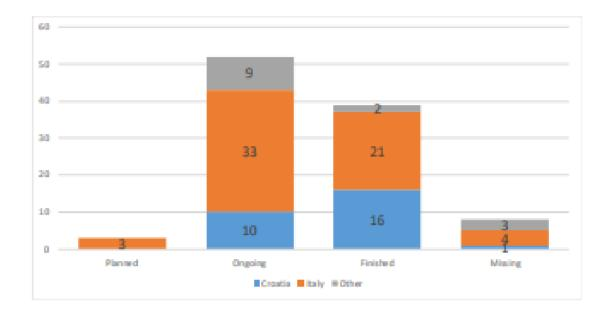
European Regional Development Fund

University of Trieste Prof. Guido Bortoluzzi





# L. Status of the project by LP country (total projects: 102)



		Croatia	Italy	Other	Total
Planned	Ν	0	3	0	3
	%	0%	100%	0%	3%
Ongoing	Ν	10	33	9	52
	%	19%	63%	17%	51%
Finished	Ν	16	21	2	39
	%	41%	54%	5%	38%
Missing	Ν	1	4	3	8
	%	13%	50%	38%	8%

The percentage for countries refers to the distribution of the variable between the countries. The percentage for the total refers to the distribution of the variable across the status of the projects.

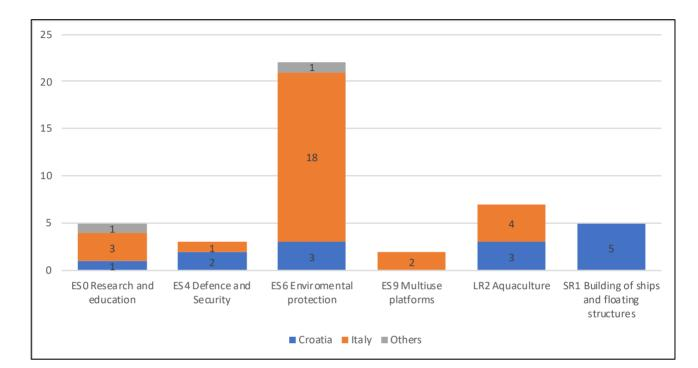
The projects in our data are mainly ongoing projects although we can also see 3 relevant projects planned for the future.

European Regional Development Fund

University of Trieste Prof. Guido Bortoluzzi

Piazzale Europa, 1, 34127 Trieste (TS), Italy





## M. Projects by blue economy sector and LP country (total answers:41)

		Croatia	Italy	Others	Total
ES0 Research	Ν	1	3	1	5
and education	%	20%	60%	20%	12%
ES4 Defence and	Ν	2	1	0	3
Security	%	67%	33%	0%	7%
ES6	Ν	3	18	1	22
Enviromental	%	14%	82%	5%	54%
protection					
ES9 Multiuse	Ν	0	2	0	2
platforms	%	0%	100%	0%	5%
LR2 Aquaculture	Ν	3	4	0	7
	%	43%	57%	0%	17%
	Ν	5	0	0	5

European Regional Development Fund

University of Trieste Prof. Guido Bortoluzzi





SR1 Building of	%	100%	0%	0%	12%
ships and floating					
structures					

The percentage for countries refers to the distribution of the variable between the countries. The percentage of the total is calculated based on the number of firms that have answered to the question.

\*Others: ES7 Ecosystem services; ES9 Multiuse platforms

Of the total of 102 projects in our private sector sample, 41 had answered to this question (11 projects from Croatia and 28 projects from Italy; 2 from others). However, as some had stated more than one answer, the number of answers is higher than the total number of firms.

Projects are mainly related to the "ES6 Environmental protection" when it comes to the blue economy sector (54%).

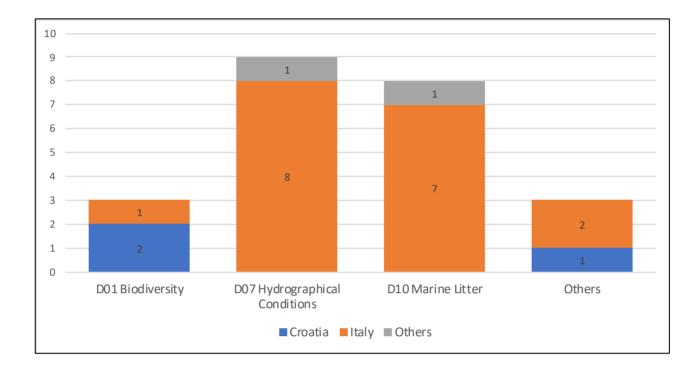
European Regional Development Fund

University of Trieste Prof. Guido Bortoluzzi





#### N. Marine Strategy Framework Directive's 11 descriptors (23 answers in total)



		Croatia	Italy	Others	Total
<b>D01</b>	Ν	2	1	0	3
Biodiversity	%	67%	33%	0%	14%
<b>D07</b>	Ν	0	8	1	9
Hydrographical Conditions	%	0%	89%	11%	41%
D10 Marine	Ν	0	7	1	8
Litter	%	0%	88%	13%	36%
Others	Ν	1	2	0	3
Others	%	33%	67%	0%	14%

The percentage for countries refers to the distribution of the variable between the countries. The percentage of the total is calculated based on the number of firms that have answered to the question.

\*D02 Non-indigenous Species; D03 Commercial Fish and shellfish; D06 Sea-floor Integrity.

European Regional Development Fund

University of Trieste Prof. Guido Bortoluzzi

Piazzale Europa, 1, 34127 Trieste (TS), Italy 

 Control
 Telephone number 040 5583130

 Image: Control
 email@guido.bortoluzzi@deams.units.it

 Image: Control
 email@pec deams@pec.units.it

 Image: Control
 www.italy-croatia.eu/acronym



Of the total of 102 projects in our private sector sample, 23 had answered to this question (3 projects from Croatia and 18 projects from Italy; 2 from the Netherlands). However, as some had stated more than one answer, the number of answers is higher than the total number of firms.

The MSFD categorization shows that Projects are mainly related to the "D07 Hydrographical Conditions" (41%) followed by D10 Marine Litter (36%).

European Regional Development Fund

University of Trieste Prof. Guido Bortoluzzi





#### 5.3. Key resources

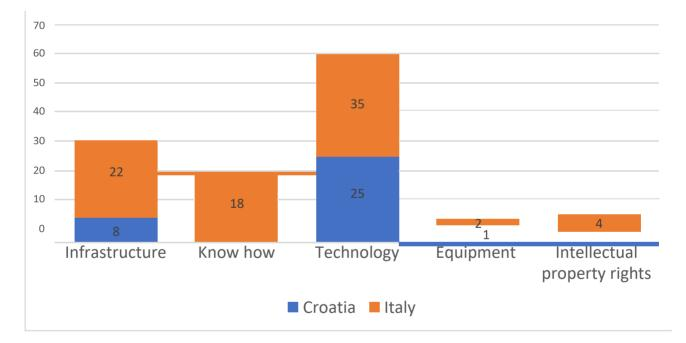
Organizations were asked to indicate their main key resources refer to the resources that the company/institution would like to communicate to potential business and research partners.

They had been categorized as following:

- infrastructures (R&D labs; testing labs; Fablabs; etc.)
- technologies (laser cutter; 3D metal printer; lidar technologies; etc.)
- intellectual property rights (patents; trademarks, etc.)
- equipment
- know-how (if none)

## **O.** Key resources by category (total answers: 115)

#### Graph1- key resources by category



University of Trieste Prof. Guido Bortoluzzi





		Croatia	Italy	Total	Examples
Infrastructure	Ν	8	22	30	Vehicles for monitor and
	%	27%	73%	26%	studying the marine ecosystem; R&D lab
Know how	Ν	0	18	18	Structural calculations;
	%	0%	100%	16%	analysing satellite data; the "commercial" side of developing products
Technology	Ν	25	35	60	Hardware and software;
	%	42%	58%	52%	3D Print; Submarine technology
Equipment	Ν	1	2	3	Underwater equipment;
	%	33%	67%	3%	equipment for diving activities
Intellectual property	Ν	0	4	4	Patents in the sector
rights	%	0%	100%	3%	

The percentage for countries refers to the distribution of the variable between the countries. The percentage of the total is calculated based on the number of firms that have answered to the question.

In total 115 key resources including 34 (30%) from Croatia and 81 (70%) from Italy had been identified. The main category is related to the having a key technology (25 from Croatia and 35 from Italy) followed by an infrastructure (8 from Croatia and 22 from Italy) and for the Italian firms a know-how (18 from Italy). However, organizations in our sample does not show to be in position of an important Intellectual property rights with only four firms stating such.

European Regional Development Fund

University of Trieste Prof. Guido Bortoluzzi

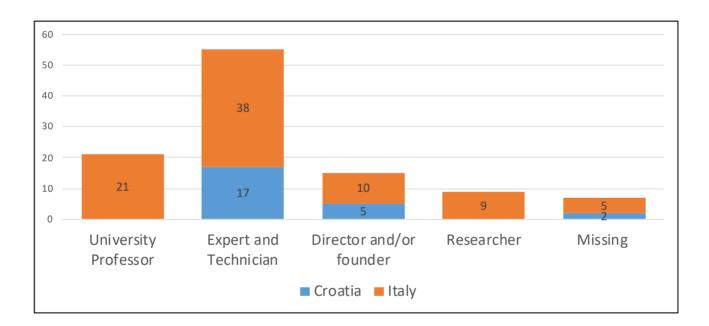




# 5.4. Key individuals

Information related to key persons working in the sector of underwater robotics and sensors had also been collected both in the desk research phase and also during the interviews.

In total 107 individuals including 24 (22%) from Croatia and 83 (78%) from Italy had been identified. The main specialization is University Professors (21 from Italy) followed by experts and technicians (16 from Croatia and 38 from Italy).



## P. Key individuals by specialization (total answers: 107)

		Croatia	Italy	Total	<b>Examples of Expertise</b>
University	Ν	0	21	21	Expert in Integrated 3D
Professor	%	0%	100%	20%	design; Expert in fuel cell propulsion; Expert in electric systems
Expert and	Ν	17	38	55	GIS and drones; Marine
Technician	%	31%	69%	51%	geologist; submarine

European Regional Development Fund

University of Trieste Prof. Guido Bortoluzzi





					ships building; IT and Security Service; environmental sciences; Environmental monitoring
Director and/or founder	N	5	10	15	_
	%	33%	67%	14%	
Researcher	N	0	9	9	Researcher geologist, researcher physician,
	%	0%	100%	8%	researcher engineer
Missing	Ν	2	5	7	
	%	29%	71%	7%	

**University of Trieste** Prof. Guido Bortoluzzi





### Q. Key individuals by ERC sector (total answers: 45)

		Total
		7
LS8 Ecology, Evolution and Environmental Biology	%	16%
	Ν	7
<b>PE7_3 Simulation engineering and modelling</b>	%	16%
PE8_3 Civil engineering, architecture, maritime/hydraulic	Ν	6
engineering, geotechnics, waste treatment		13%
PE10_8 Oceanography (physical, chemical, biological,	Ν	5
geological)	%	11%
	Ν	5
PE7_10 Robotics		11%
	Ν	3
SH2 Institutions, Values, Environment and Space		7%
Others*	Ν	18
	%	40%

\*Others: PE10 Earth System Science; PE6 Computer Science and Informatics; PE7\_1 Control engineering; PE7\_2 Electrical engineering: power components and/or systems; PE7\_7 Signal processing; SH1 Individuals, Markets and Organisations; SH4 The Human Mind and Its Complexity; PE8\_1 Aerospace Enigneer; LS9\_3 Applied animal sciences.

Of the total of 107 individuals in our sample, 45 had answered to this question (2 from Croatia and 43 from Italy). However, some had stated more than one answer. The majority of individuals belongs to LS8 Ecology, Evolution and Environmental Biology (7 key individuals) and PE7\_3 Simulation engineering and modelling (7 key individuals), followed by PE8\_3 Civil engineering, architecture, maritime/hydraulic engineering, geotechnics, waste treatment (6 individuals).

European Regional Development Fund

University of Trieste Prof. Guido Bortoluzzi





# 5.5. Key platforms:

The platforms (total 19) for co-development related to the sector of underwater robotics and sensors were identified as following:

Platform name	Web Address	Info +
crodrones.network.	https://crodrones.network/	Croatian network/platform of drone operators and related services.
Plavo Oko / Blue Eye	http://plavo.oko.hr/	Blue eye is an application designed to systematically record data on marine organisms and sea pollution with the aim of increasing knowledge of the sea and its effective protection. By delivering photos and information, a person can actively participate and assist in scientific research (Citizen Science) thus achieving a better insight in the movement of a given organism and more effective measures for the protection of the Adriatic Sea. The purpose of the application is mutual informing and education of the public, as well as the effective operation of experts and services in charge in solving possible problems related to the protection of the Adriatic Sea. Mutual information transmission creates a more complete picture of the state of biodiversity and the movements of possible dangerous species.
Italian Institute of Robotics and Intelligent Machines	https://i-rim.it/en/	I-RIM, the Institute for Robotics and Intelligent Machines, aims to favor the development and practice of Robotics and Intelligent Machines technologies to improve citizens quality of life and well-being and enhance society conditions, through the development of new solutions for

European Regional Development Fund

University of Trieste Prof. Guido Bortoluzzi





		helping people, improving working conditions, transferring applications and economic enhancement of research. I-RIM is an institute created to offer a national organizational reference for its members and stakeholders, and to interact with public institutions on the topics of Robotics and Intelligent Machines.
euRobotics	https://www.eu- robotics.net/eurobotics/index.html	euRobotics aisbl (Association Internationale Sans But Lucratif) is a Brussels based international non- profit association for all stakeholders in European robotics. It was founded in September 2012 with the aim to strengthen Europe's competitiveness and to ensure industrial leadership of manufacturers, providers and end- users of robotics technology-based systems and services
Cluster BIG (Blue Italian Growth)	http://www.clusterbig.it/	<ul> <li>National Italian Cluster for Blue Growth.</li> <li>Main Topics:</li> <li>Marine and coastal environment</li> <li>Blue biotechnologies</li> <li>Renewable energy from the sea</li> <li>Marine a-biotic resources</li> <li>Marine biotic resources</li> <li>Shipbuilding and marine robotics.</li> </ul>
MITO technology	https://mitotech.eu/	Responsible partner for companies, universities, venture funds, start-ups and research centers to turn their intellectual property in economic success
Mind-The-Bridge	https://mindthebridge.com/	Innovation advisory firm working at the intersection of corporates and startups

**University of Trieste** Prof. Guido Bortoluzzi

Piazzale Europa, 1, 34127 Trieste (TS), Italy Telephone number 040 5583130
 email@guido.bortoluzzi@deams.units.it
 email@pec deams@pec.units.it
 www.italy-croatia.eu/acronym



Evolen-up	http://www.evolenup.com	Start-up accelerator in the Energy sector
Aster Fab	https://aster-fab.com/	Aster fab: - helps companies identify the technologies, business models and key driving forces disrupting their industry through the analysis of clusters of startups. - helps companies foster startup engagement through the identification of relevant collaboration scenarios and investment opportunities - helps companies find their pioneering path into the future and get their break-through innovation offthe ground
SWiG (Subsea Wireless Group)	https://subseawirelessgroup.com/	International oil and gas industry network promoting interoperability for subsea wireless communications (radio frequency, acoustic, free-space optic, inductive power, hybrid). SCOPE: Definition of document standards for subsea wireless communication and power transfer technologies for the Oil&Gas.
ROCA	http://www.roca-oilandgas.com	Roca (Ravenna Offshore Contractor Association) is an association of contractors and suppliers in the offshore area.
ATENA (Ravenna)	http://www.atenanazionale.org/web	ATENA is an association that involves engineers, professors, researchers, shipowners, insurers and maritime operators. ATENA focuses in the shipbuilding processes, design, management, environmental issues, safety and security.

**University of Trieste** Prof. Guido Bortoluzzi





DESERT UNDERWATER	http://desert- underwater.dei.unipd.it/index.php/desert- underwater-team-members/	Complete set of public C++ libraries that extend the NS-MIRACLE simulator to support the design and implementation of underwater network protocols
WOSS	http://telecom.dei.unipd.it/ns/woss/	Multi-threaded C++ framework that permits the integration of any existing underwater channel simulator that expects environmental data as input and provides as output a channel realization
PhotoScan Agisoft		Photogrammetric
RHINOCEROS	https://www.rhino3d.com/it/	3D modelling
ORCA 3D	https://orca3d.com/	3D modelling
Real Engine		Virtual reality
EuroMarine Network	https://www.euromarinenetwork.eu/about- us/scientific-strategy-and-plan	EuroMarine is a European marine science network. It represents the merger of the scientific communities of three former European Networks of Excellence: • EUR-OCEANS • Marine Genomics Europe • MarBEF. The primary goals of EuroMarine are to support the identification and initial development of important emerging scientific topics or issues and associated methodologies in marine sciences, as well as to foster new services relevant to the marine scientific community.

**University of Trieste** Prof. Guido Bortoluzzi





#### **REFERENCES:**

Carayannis, E. G., & Campbell, D. F. (2009). 'Mode 3'and'Quadruple Helix': toward a 21st century fractal innovation ecosystem. *International journal of technology management*, *46*(3-4), 201-234.

Etzkowitz, H., & Leydesdorff, L. (2000). The dynamics of innovation: from National Systems and "Mode 2" to a Triple Helix of university–industry–government relations. *Research policy*, *29*(2), 109-123.

ERC evaluation panels and keywords (2020): https://erc.europa.eu/sites/default/files/document/file/ERC\_Panel\_structure\_2020.pdf

Goodman, L. A. (1961). Snowball sampling. The annals of mathematical statistics, 148-170.

NACE rev.2" - European Classification of Economic Activities: https://ec.europa.eu/eurostat/documents/3859598/5902521/KS-RA-07-015-EN.PDF

Tejero, A., Rodriguez-Doncel, V., & Pau, I. (2020). Knowledge Graphs for Innovation Ecosystems. *arXiv preprint arXiv:2001.08615*.

The Marine Strategy Framework Directive. https://ec.europa.eu/environment/marine/eu-coast-andmarine-policy/marine-strategy-framework-directive/index\_en.htm The 2018 Annual Economic Report on EU blue Economy, DG for Maritime Affairs and Fisheries Economic Analysis, JRC, 2018

European Regional Development Fund

**University of Trieste** Prof. Guido Bortoluzzi





#### Annex 1:

Organizations in the platform by  $30^{\text{th}}$  of June 2023.

## Scientific Research (SCR)

(FER) Faculty of Electrical Engineering and Computing, University of Zagreb
Laboratory for Underwater Systems and Technologies (LABUST)
Laboratory for autonomous systems and mobile robotics (LAMOR)
(FSB) The Faculty of Mechanical Engineering and Naval Architecture, University of Zagreb
Department of Vessel Construction
Department of Robotics and Automation of Production Systems
Institute for Engines and Means of Transport
Laboratory for Automation and Robotics
Laboratory for autonomous systems
Computer Intelligence Laboratory
Department of Water and Environmental Engineering
(PMF) Faculty of Science
Department of Biology
(UNIRI) The University of Rijeka
(RITEH) Faculty of Engineering
Department of Automation and Electronics
Department of Naval Architecture and Ocean Engineering
(PFRI) Faculty of Maritime Studies
(AIRI) Center for Artificial Intelligence and Cybersecurity
Laboratory for Machine Learning
Laboratory for Computer Vision, Virtual and Augmented Reality
Laboratory for Cybersecurity of Communication and Navigation Devices
Laboratory for Autonomous Navigation Systems
Laboratory for Artificial Intelligence in Mechatronics
(UNIST) The University of Split
Technology Transfer Office, University of Split
Research and development office
Department of Professional Studies
(PFST) Faculty of Maritime Studies
Department for Marine Electrical engineering and IT
(FESB) Faculty of Electrical Engineering, Mechanical Engineering and Naval Architecture, University of Split
Department of Electronics and Computing
Department of Mechanical Engineering and Naval Architecture
(UNIDU) University of Dubrovnik
Maritime department
Department of Aquaculture
Department of electrical and computer engineering
Institute for Marine and Coastal Research
(UNIZD) University of Zadar
(UNIPU) University of Pula

European Regional Development Fund

**University of Trieste** Prof. Guido Bortoluzzi





(ICENT) Innovation Centre Nikola Tesla
(ATRAC) Adriatic training and research centre
(IZOR) Institute of Oceanography and fisheries
Physical Oceanography Laboratory
Laboratory of Chemical Oceanography and Sedimentology of the Sea
Laboratory of Plankton and Shellfish toxicity
Laboratory of Marine Microbiology
Laboratory for Benthos
Laboratory of Ichtyology and Coastal Fishery
Laboratory of Fisheries Science and Management of Pelagic and Demersal Resources
Laboratory for Aquaculture
(IRB) Ruđer Bošković Institute
Center for Marine Research
Laboratory of marine ecotoxicology
Laboratory for Evolutionary Ecology (LEE)
Laboratory for marine microbial ecology
Laboratory for Marine Nanotechnology and Biotechnology
Division for Marine and Environmental Research
Laboratory for Aquaculture and Pathology of Aquatic Organisms
Laboratory for Analytical Chemistry and Biogeochemistry of Organic Compounds
Laboratory for inorganic environmental geochemistry and chemodynamics of nanoparticles
Laboratory for marine and atmospheric biogeochemistry
Laboratory for Biological Effects of Metals
Laboratory for biological diversity
Laboratory for physical chemistry of traces
Laboratory for physical chemistry of aquatic systems
Laboratory for Informatics and Environmental Modelling
Laboratory for molecular ecotoxicology
Laboratory for Environmental Microbiology and Biotechnology
Laboratory for Radioecology
The Center for Informatics and Computing
ALGEBRA
(FOI) Faculty of Organization and Informatics
(MedILS) Mediterranean Institute for Life Sciences
(VUŠ) The Polytechnic of Šibenik
(UNIN) University North
(TVZ) Zagreb University of applied sciences
Craft College, Institution for Adult Education
CNR
University of Bologna
University of Bologna DEPARTMENT Civil, Chemical, Environmental, and Materials Engineering - DICAM
University of Bologna Marine Biology and Fisheries Laboratory of Fano
University Ca' Foscari of Venezia
University Ca' Foscari of Venezia- Dipartimento di Scienze ambientali, Informatica e Statistica
On versity ca roscarior venezia- Dipartimento di Setenze andientari, informatica e Statistica

**University of Trieste** Prof. Guido Bortoluzzi

Piazzale Europa, 1, 34127 Trieste (TS), Italy Telephone number 040 5583130
 email@guido.bortoluzzi@deams.units.it
 email@pec deams@pec.units.it
 www.italy-croatia.eu/acronym




University Ca' Foscari of Venezia - Department of Humanities
Politecnico Bari DICATECh - Dipartimento di Ingegneria Civile, Ambientale, del Territorio, Edile e di Chimica
CMCC - Fondazione Centro Euro-Mediterraneo sui Cambiamenti Climatici
Department of Innovation Engineering
DISTEBA - Unisalento
ISME
University of Padua
University of Padua - Department of Information Engineering
University of Padua - Department Of Information Engineering
University of Padua - Department of Biology
University of Padua - Department of Comparative Biomedicine and Food Science
Area Science Park
University of Trieste
University of Trieste - Department of Engineering and Architecture
Istituto Nazionale di Oceanografia e Geofisica Sperimentale - OGS
The Abdus Salam International Centre for Theoretical Physics
Università Politecnica delle Marche - Dipartimento di Ingegneria dell'informazione
Istituto Zooprofilattico Sperimentale delle Venezie
t2i – trasferimento tecnologico e innovazione s.c. a r.l.
CBRO
ŠPG & Centar izvrsnosti Sv.Lovre
Croatian Academy of Engineering
Bicro BioCENTRE
(AGR) Faculty of Agriculture

#### **Private Sector (PRS)**

Bor-plastika d.o.o.
BRODOSPLIT d.d.
Byte Lab grupa d.o.o.
DALMONT d. o. o.
DE NAVAL d. o. o.
DIIV d.o.o. (Društvo za Istraživanje i Iskorištavanje Voda)
DVOKUT ECRO d.o.o.
Eko projekt d.o.o.
Eko-Adria d.o.o.
Ericsson Nikola Tesla d.d.
Exact Byte d.o.o.
GALO INDUSTRIES j.d.o.o.
GDi d.o.o.
Geolux d.o.o.
H2O robotics d.o.o.
iCat d.o.o.
INETEC - Institut za nuklearnu tehnologiju d.o.o.

European Regional Development Fund


**University of Trieste** Prof. Guido Bortoluzzi





KvarnerCAD d.o.o.
NEPTUN SUB
NOVAMINA - Centar inovativnih tehnologija, d.o.o. za usluge
Oikon d.o.o Institut za primjenjenu ekologiju
Penta d.o.o.
Pičuljan technologies d.o.o.
Posada d.o.o.
PROBOTICA d.o.o.
RADEŽ d.d.
RoMB Technologies
Sarda d.o.o
Sea Cras jdoo
STEMI d.o.o.
Vectrino d.o.o.
Jadranski pomorski servis d.d.
Pelig d.o.o.
CLEAN BLUE d.o.o.
Jel-Tom d.o.o.
Bedalov d.o.o.
Ponikve eko otok Krk d.o.o.
Communication Technology srl PROAMBIENTE S.c.r.l. (consorzio)
Saipem S.p.A.
Redaelli Tecna SPA
TRIPMARE SPA
Crismani ecologia srl
Skyproxima
Rana Diving SPA
Subsea fenix srl
Bourbon offshore DNT s.r.l
Seastema SPA
CNT Technologies Srls
Reicom- Insis engineering solutions Srl
EniProgetti SpA
SOCOTEC Italia
Diamec
Microlaben
Shoreline soc. Coop.
Laguna Project snc
ANTHEUS srl
APPHIA srl
Servizi Tecnici S.r.l.
PLANETEK Italia Srl
MEDIS DIH


**University of Trieste** Prof. Guido Bortoluzzi





Terminale GNL Adriatico S.r.l.
G-NOUS Srl
DIAMEC Technology Srl
Rosetti Marino Group of Companies S.p.A.
MICOPERI S.p.A
Navalprogetti Srl
Aqua Engineering Srl
Orion S.p.A.
GeoCom Parma
GREEN SEA Soc. Coop
SELC Soc. Coop.
AGRI.TE.CO sc Ambiente Progetto Territorio
ELMAR s.r.l.
ROVCRAFT
Distretto Ittico di Rovigo e Chioggia
WIRELESS AND MORE
CODEVINTEC
Tecnos sas Chioggia
ViaKornel
Statim d.o.o.
Cromaris d.o.o.
Novacavi Srl
Aitronik Srl
River cleaning
Hidrocibalae d.o.o.
SAP Hrvatska
Prehnit d.o.o.
Plovput d.o.o.
ISKRA shipyard 1 d.o.o.
Aitac d.o.o.
CIAN d.o.o.
Cronomar d.o.o.
Miab d.o.o.
FORTIA d.o.o.
Flumensys Technologies B.V.
Platforma 22 d.o.o.
ANT d.o.o.
Primotronic d.o.o.
ADRIA LIBAR d.o.o.
Eol-ekos d.o.o.
MARINA PUNAT d.o.o.
Salona VAR d.o.o.
Jadran tuna d.o.o.
ADRIATIC FARMING d.o.o.

**University of Trieste** Prof. Guido Bortoluzzi






AS Labruna
RIVER CLEANING
INNOVO
MICAD
CPI ENG
BOSS Technologies
Tergeste Power and Propulsion
Zagrebačka burza d.d.
Funderbeam South-East Europe d.o.o.
Croatian Bank for Reconstruction and Development (HBOR)
FIL ROUGE CAPITAL
South Central Venture
Hrvatska mreža poslovnih anđela (CRANE)
Cooperative for Ethical Financing
FEELSGOOD CAPITAL PARTNERS d.o.o.
Generali Investments d.o.o.
Blue Sea Capital
MEZZANINE PARTNERS d.d.
Prosperus Growth Fund
Provectus Capital Partners
Private Equity & Venture Capital Association (HVCA)

## **Public Sector (PBS)**

The port of Rijeka The port of Zadar The port of Šibenik
The port of Šibenik
Port of Šibenik authority
Šibenik HARBOUR MASTER'S OFFICE
Port authority of Šibenik-knin county
The port of Split
The port of Ploče
The port of Dubrovnik
Eastern Adriatic Port Authority- Trieste
Central Adriatic Port Authority- Ancona
North Adriatic Sea Port Authority- Venezia
Port of Ravenna Authority - Autorità di Sistema Portuale del Mare Adriatico Centro Settentrionale
ACI d.d.
Clean Adriatic Sea Alliance
Association for Nature, Environment and Sustainable Development Sunce
CEDRA (Cluster)
Center for Social Innovation and Sustainable Development (CEDIOR)
Ecological association Lijepa Naša
Greenpeace Croatia

European Regional Development Fund


**University of Trieste** Prof. Guido Bortoluzzi





WWF Adria
BIOM
Croatian Water Pollution Control Society
Centar za održivi razvoj GIS tehnologijama
Trokut
Croatian chamber of economy - HGK ICT Association
Croatian Employers Association - HUP ICT Association
Croatia Indepedent Software Exportes (CISEX)
Croatian AI Association
SPOCK Startup inkubator FER
Croatia Business Council for Sustainable Development
Startup - an association for the promotion and development of the IT sector in Split and the region
Croatian Society for Information, Communication and Electronic Technology - MIPRO
The Croatian Defense Industry Competitiveness cluster
Entrepreneurial incubator IZAZOV Pula
Croatian Association of Unmanned Systems (HUBS)
Local action groups (LAGs / FLAGs)
Croatian Association of Innovators
Croatian Association of Technical Culture (CATC)
Forum of the Chambers of Commerce of the Adriatic Ionian area
Technology center Split
Development Innovation Center AluTech
Zagreb Innovation center
Technology Incubator Pula
HUB385
Step Ri znanstveno-tehnologijski park Sveučilišta u Rijeci
Urban center/Incubator Šibenik
MarInn - Maritimni inovacijski klaster
Misli more
ARPA Puglia
ARPA Emilia Romagna - The oceanographic structure DAPHNE
ARPA Calabria
ARPA Liguria
ARPA FVG
ARPA Molise
ARTA Abruzzo
Development Agency Zagreb
Dubrovačko neretvanska County Regional Development Agency DUNEA
Dubrovnik Development Agency DURA d.o.o.
Rijeka Development Agency
Šibensko kninska County Regional Development Agency
The Istrian Development Agency
ZADRA NOVA - Zadar County Development Agency
Public institution RERA S.D. for Coordination and Development of the Splitsko dalmatinska County JU RERA S.D.
r uone institution KEKA S.D. for Coordination and Development of the Spirtsko dannatinska County JU REKA S.D.


**University of Trieste** Prof. Guido Bortoluzzi





Primorsko goranska County Regional Development Agency PRIGODA
Development Agency Orebić
(MINGOR) Ministry of Economy & sustainable development
Ministry of Economy and Sustainable Development - Climate Activities Directorate
Ministry of Economy and Sustainable Development - Directorate for Environmental Impact Assessment and
Sustainable Waste Management
Ministry of Economy and Sustainable Development - Directorate of Water Management and Marine Protection
Ministry of Economy and Sustainable Development - Directorate of Water Management and Marine Protection
Ministry of Economy and Sustainable Development - Directorate for EU Programs and Projects, European and International Affairs
Ministry of Economy and Sustainable Development - Institute for Environmental Protection and Nature
(MRFFEU) Ministry of Regional Development and European Union Funds
Ministry of Regional Development and European Union Funds - Directorate for Strategic Planning and Coordination of EU Funds
Ministry of Regional Development and European Union Funds - Islands Administration
Ministry of Regional Development and European Union Funds - Directorate for Strategic Communication and Visibility of EU Funds
(MMPI) Ministry of the Sea, Transport and Infrastructure
Ministry of the Sea, Transport and Infrastructure - Maritime Administration
Ministry of the Sea, Transport and Infrastructure - Directorate for EU Funds and Strategic Planning
(FZOEU) The Environmental Protection and Energy Efficiency Fund
(DZIV) State Intelectual property office
Zadar county
County of Dubrovačko neretvanska
County of Primorsko goranska
County of Splitsko dalmatinska
County of Šibensko kninska
Region of Istria
Hydrographic Institute of the Republic of Croatia - Split
HRVATSKE VODE - legal entity for water management
ARPAV - Servizio Osservatorio Acque Marine e lagunari
ISPRA - Istituto Superiore per la Protezione e la Ricerca Ambientale
Istituto Idrografico della Marina Militare
Regione Marche P.F. Biodiversita e Rete ecologica regionale
Autorità Portuale del Mare Adriatico Meridionale
Veneto Region
Friuli Venezia Giulia Region
Protezione Civile Regione Friuli Venezia Giulia
Ministry of agriculture
Directorate of Civil protection
Šibenik meteo
Balearic Islands Coastal Observing and Forecasting System
Insitute for turism
Public institution "Nature Park Telašćica"
Nacionalni Park Brijuni

**University of Trieste** Prof. Guido Bortoluzzi





JU Nacionalni park Kornati
Javna ustanova "Nacionalni park Mljet"
Javna ustanova "Park prirode Lastovsko otočje"
Public institution Nature of Šibenik – Knin County
Javna ustanova Nacionalni park Plitvička jezera
Javna ustanova "Nacionalni park Krka"
Park prirode Vransko Jezero

**University of Trieste** Prof. Guido Bortoluzzi

